Oral Report to the Alaska Board of Fisheries





By

Jack Erickson, CF

and

Tim McKinley, SF

RC-4

Oral Report: Tab 6

Written Report: RC-4, Tab 1

Presentation Objectives

- Policies
- Key terms
- Methods
- Recent escapement performance
- 2020 Recommendations

Escapement Goal Policies

Policy for the Management of Sustainable
Salmon Fisheries (SSFP; 5 AAC 39.222)

 Policy for Statewide Salmon Escapement Goals (5 AAC 39.223)

 Adopted to ensure salmon stocks are conserved, managed, and developed using the sustained yield principle

Two important terms defined in the SSFP:

Biological Escapement Goal (BEG):

 "escapement that provides the greatest potential for maximum sustained yield"

• "expressed as a range based on factors such as salmon stock productivity and data uncertainty"

and Sustainable escapement goal (SEG):

 "a level of escapement, indicated by an index or an escapement estimate, that is known to provide for sustained yield over a 5 to 10 year period, used in situations where a BEG cannot be estimated or managed for"

• "will take into account data uncertainty and be stated as either a "SEG range" or "lower bound SEG"

Current UCI Escapement Goals

Chum salmon: 1 stock

Clearwater Creek

Sockeye salmon: 9 stocks

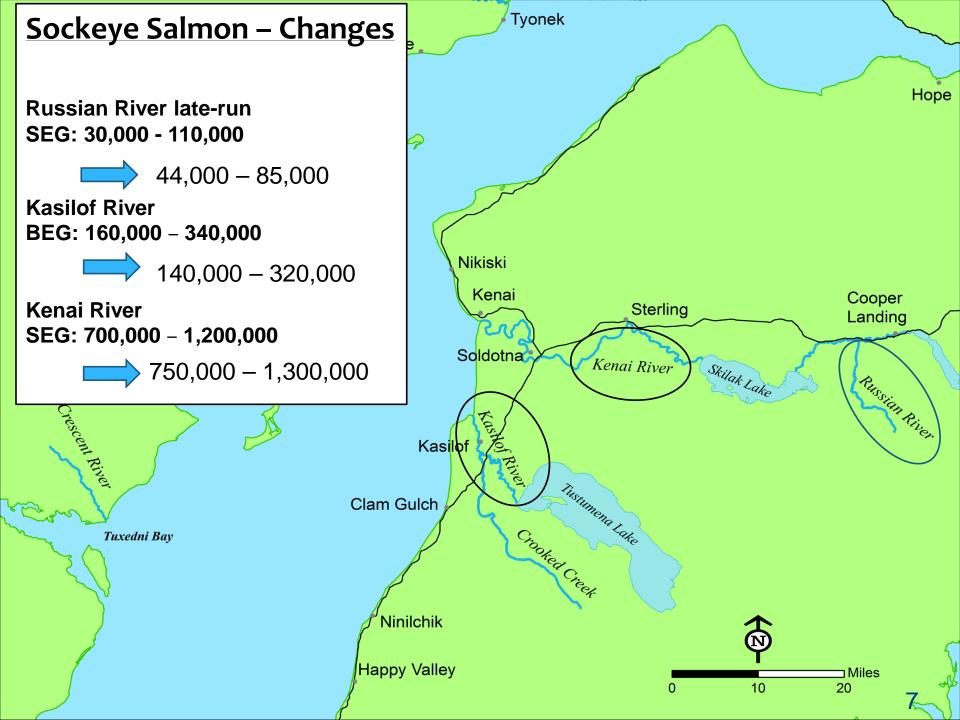
Fish and Packers creeks; Chelatna, Judd, and Larson lakes; and Kasilof, Kenai, and Russian (early- and late-run) rivers

King salmon: 21 stocks

Alexander, Campbell, Clear, Crooked, Goose, Lake, Little Willow, Montana, Peters, Prairie, Sheep, and Willow creeks; and Chuitna, Chulitna, Deshka, Kenai (early- and late-run), Lewis, Little Susitna, Talachulitna, and Theodore rivers

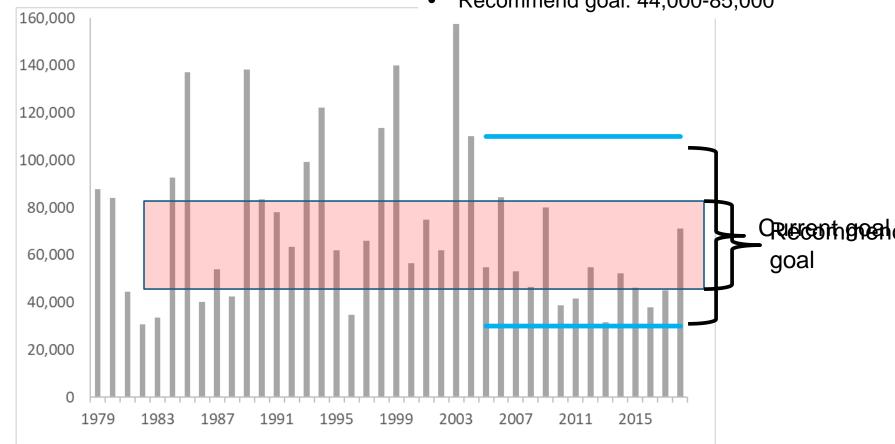
Coho salmon: 4 stocks

Fish and Jim creeks; and Little Susitna and Deshka rivers

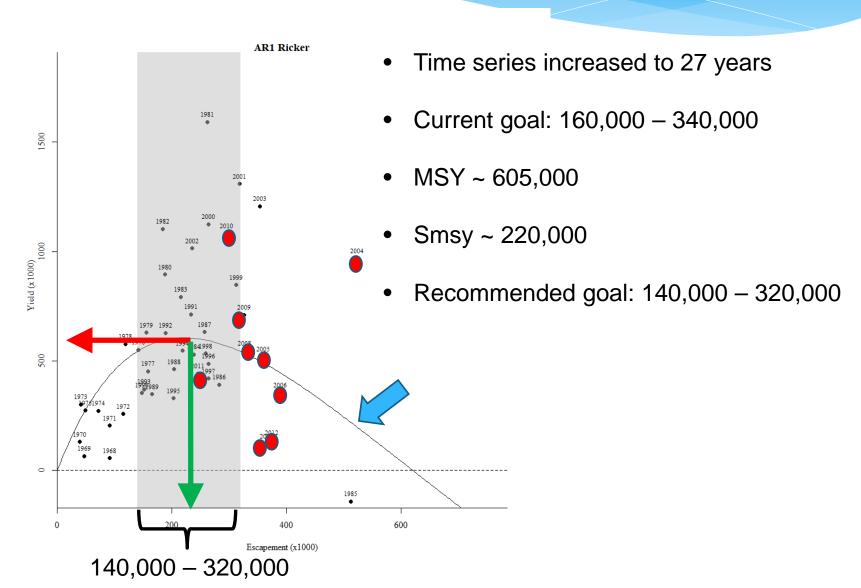


Late-run Russian River sockeye salmon

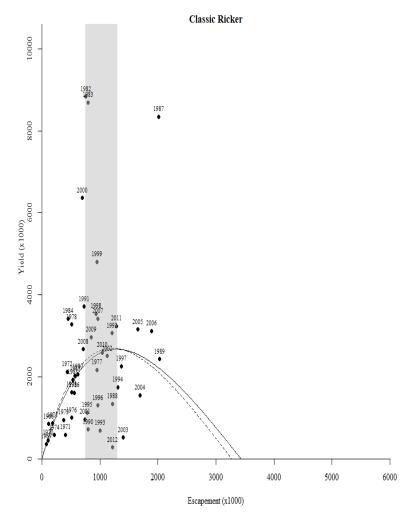
- Current goal: 30,000-110,000
- Current goal was established 2005
- Time series increased to 40 years
- Recommendation based on 25-75%
- Recommend goal: 44,000-85,000



Yield profile for Kasilof River sockeye salmon

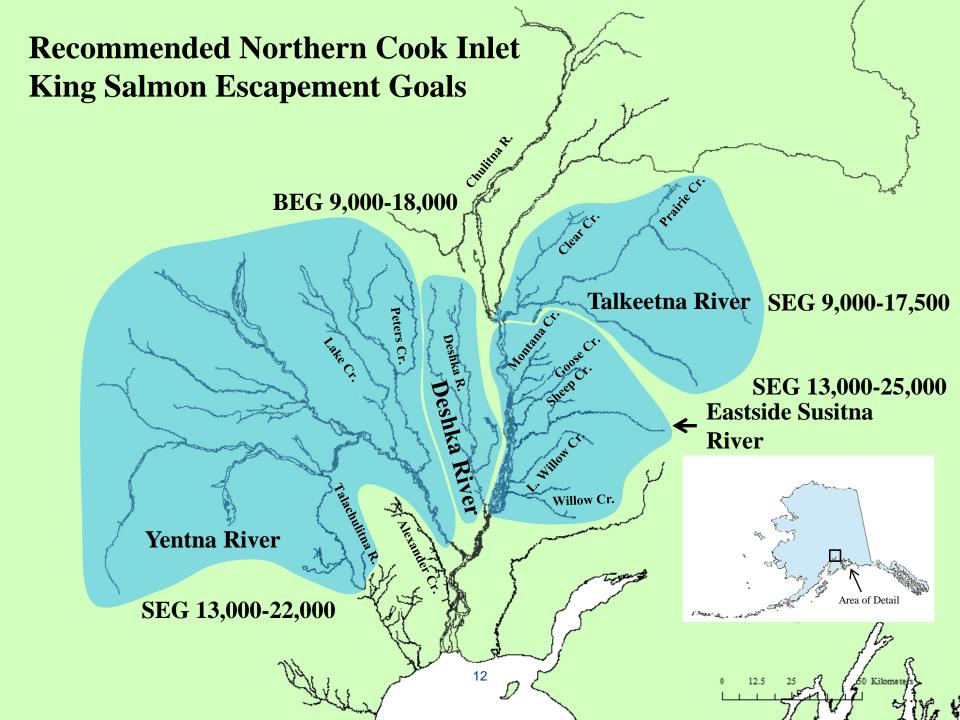


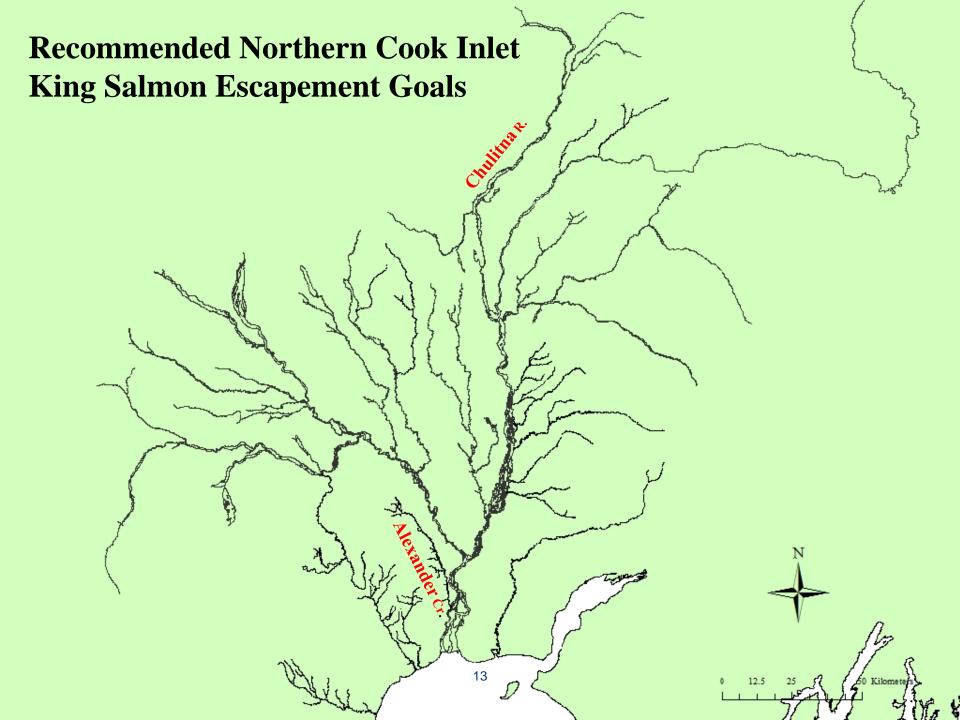
Kenai River late-run sockeye salmon



- Current goal: 700,000 1,200,000
- Fit 6 models
- Selected traditional Ricker-model
- All brood years to date have replaced themselves
- Ran 2 time series (1968 2012,1979 2012)
- Escapement bounds producing 90% of MSY
 - 830,000 1,822,000 (1968 2012 time series)
 - 774,000 1,716,000 (1979 2012 time series)
- Recommended goal: 750,000 1,300,000





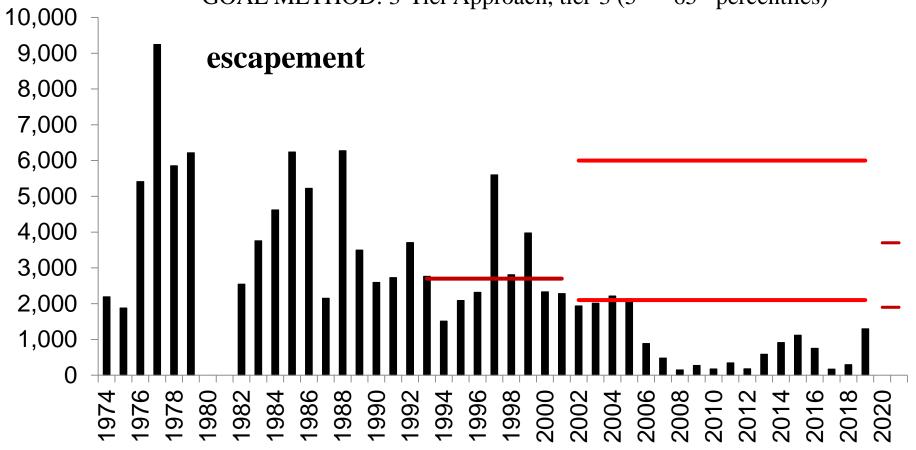


Single aerial survey SEG for Alexander Cr king salmon

CURRENT: 2,100 – 6,000

RECOMMENDED: 1,900 – 3,700

DATA: 1974-2005 aerial surveys, harvest rate <.40, contrast 6.1 GOAL METHOD: 3-Tier Approach, tier-3 (5th – 65th percentiles)

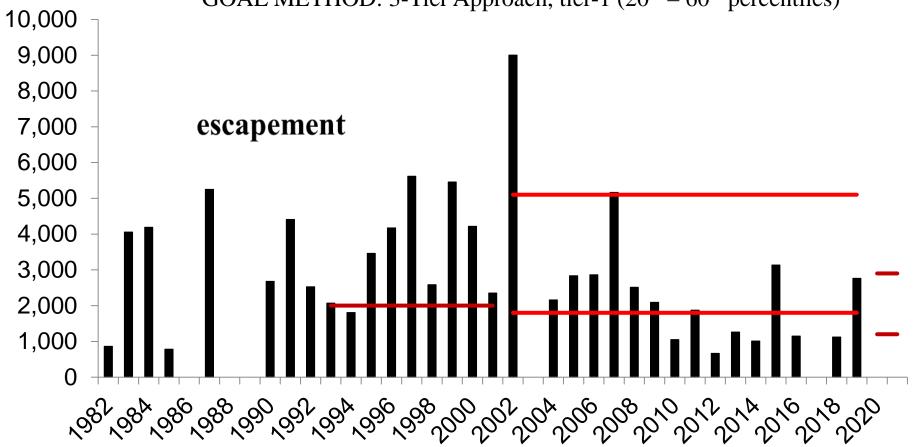


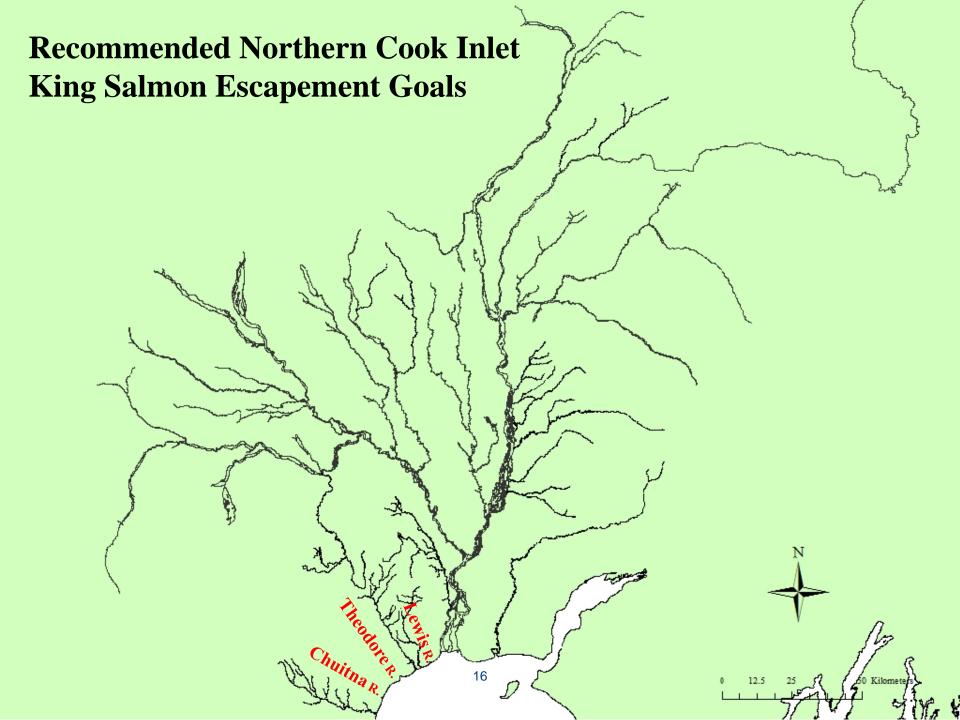
Single aerial survey SEG for Chulitna River king salmon

CURRENT: 1,800 – 5,100

RECOMMENDED: 1,200 – 2,900

DATA: 1982-2018 aerial surveys, harvest rate <.40, contrast 13.5 GOAL METHOD: 3-Tier Approach, tier-1 (20th – 60th percentiles)



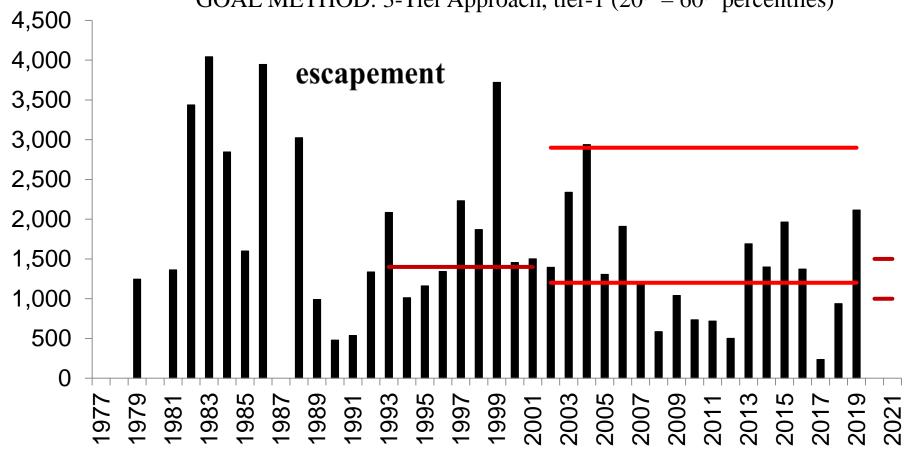


Single aerial survey SEG for Chuitna River king salmon

CURRENT: 1,200 – 2,900

RECOMMENDED: 1,000 – 1,500

DATA: 1979-2015 aerial surveys, harvest rate <.40, contrast 17.2 GOAL METHOD: 3-Tier Approach, tier-1 (20th – 60th percentiles)

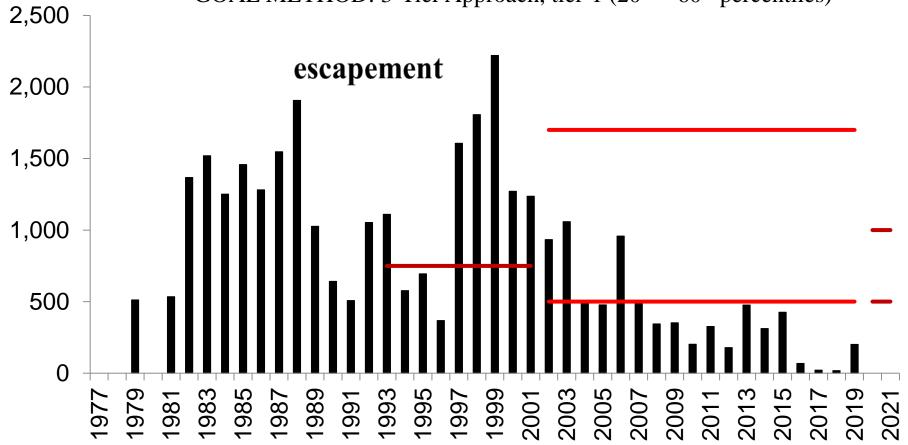


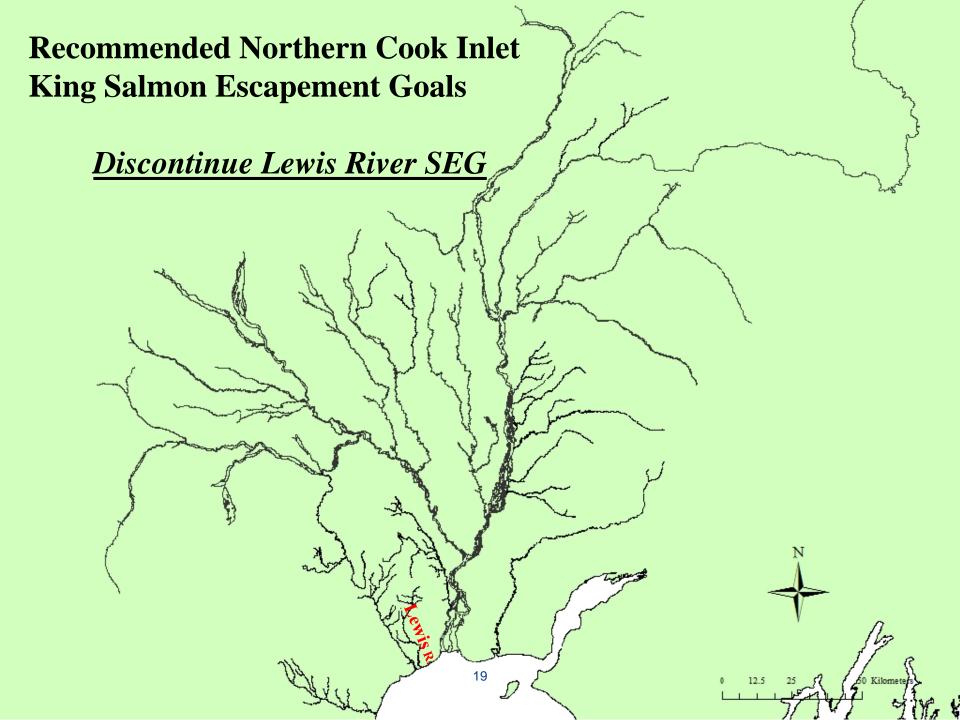
Single aerial survey SEG for Theodore River king salmon

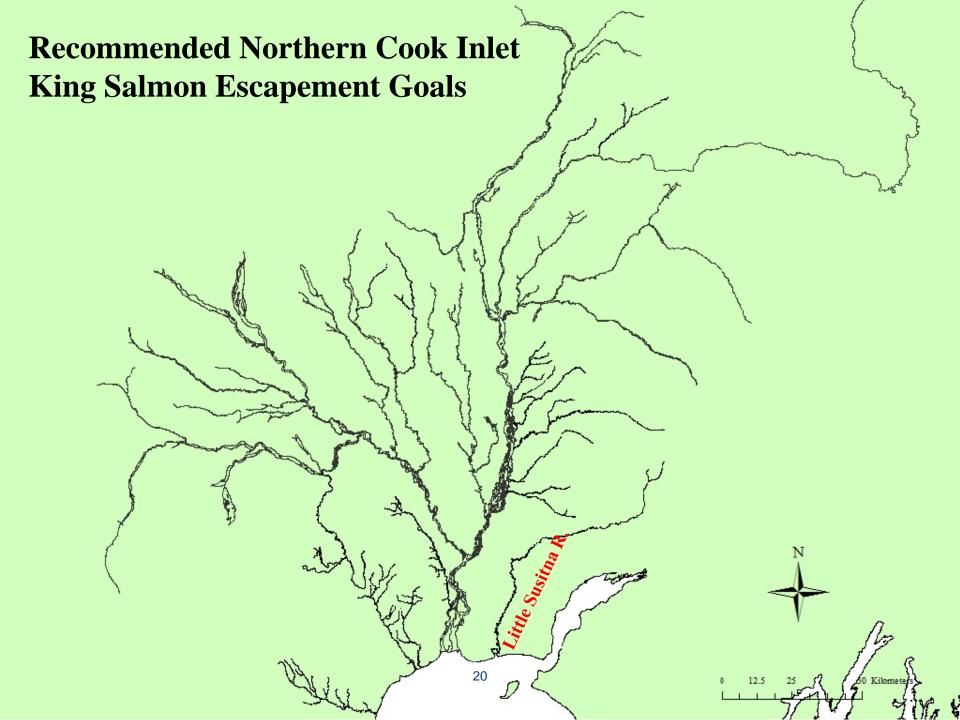
CURRENT: 500 – 1,700

RECOMMENDED: 500 – 1,000

DATA: 1979-2015 aerial surveys, harvest rate <.40, contrast 123.3 GOAL METHOD: 3-Tier Approach, tier-1 (20th – 60th percentiles)





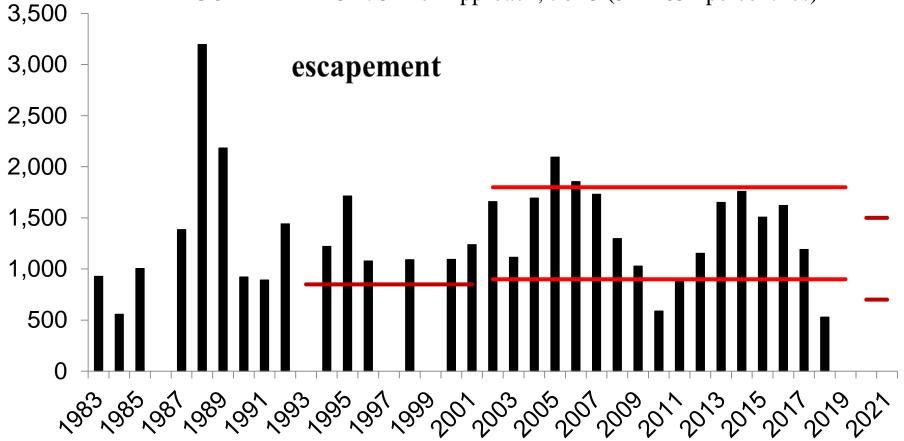


Single aerial survey SEG for Little Susitna River king salmon

CURRENT: 900 – 1,800

RECOMMENDED: 700 – 1,500

DATA: 1983-2017 aerial surveys, harvest rate <.40, contrast 6 GOAL METHOD: 3-Tier Approach, tier-3 (5th – 65th percentiles)

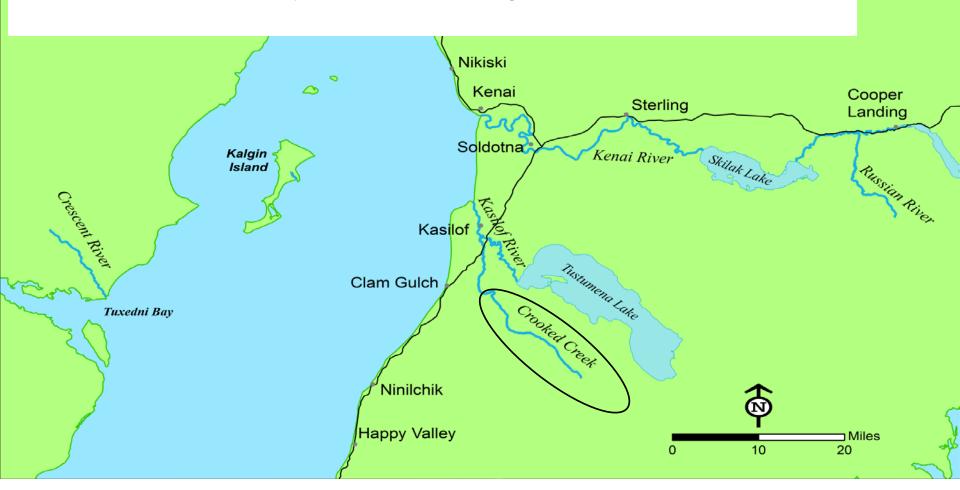


Hope

Crooked Creek king salmon

SEG: 650 - 1,700 naturally-produced ocean age 2 and older (current)

SEG: 700 – 1,400 naturally-produced ocean age 2 and older (recommended)



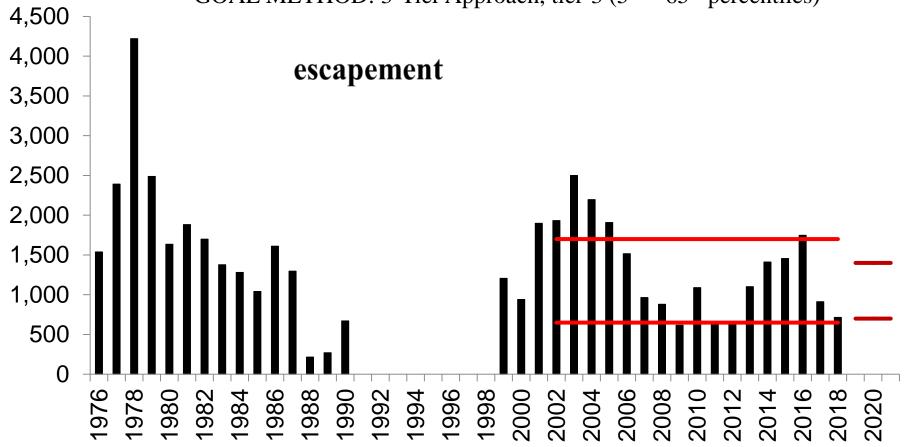
Weir-based SEG for Crooked Creek king salmon

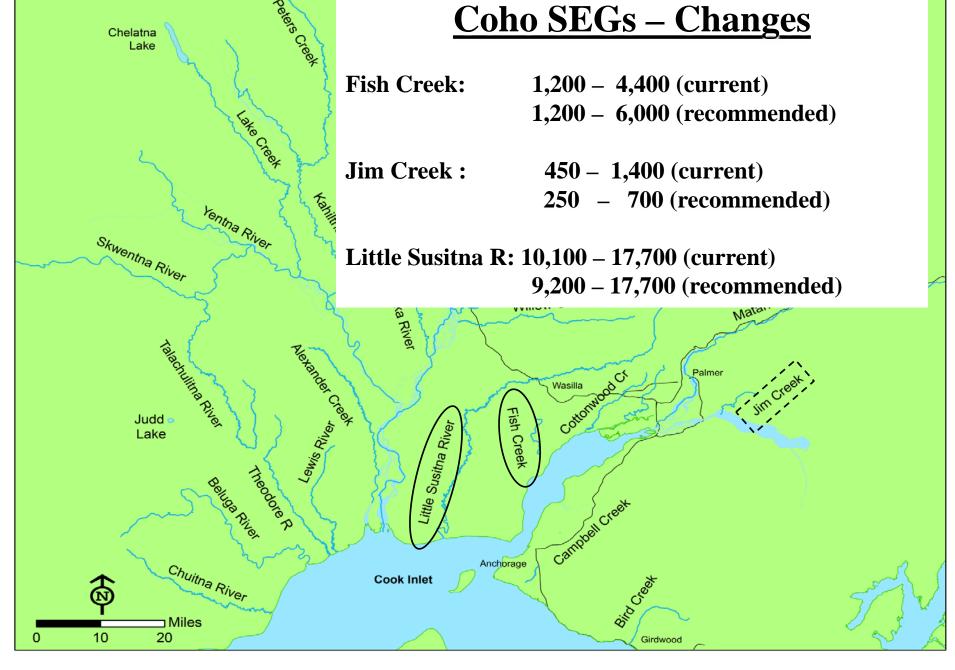
CURRENT: 650 – 1,700

RECOMMENDED: 700 – 1,400

DATA: 2004 - 2018 weir, harvest rate < .40, contrast 3.6

GOAL METHOD: 3-Tier Approach, tier-3 (5th – 65th percentiles)





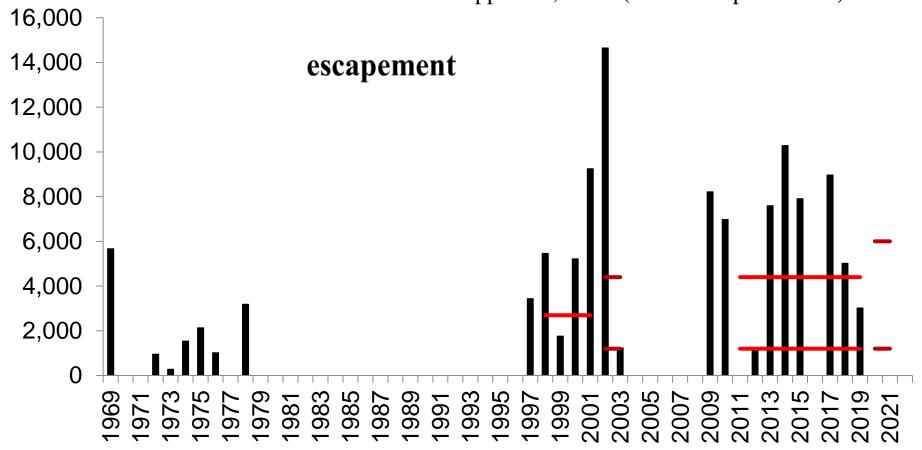
Weir-based SEG for Fish Creek coho salmon

CURRENT: 1,200 – 4,400

RECOMMENDED: 1,200 – 6,000

DATA: mix of years between 1969-2018 weir, harvest rate <.40, contrast 52.3

GOAL METHOD: 3-Tier Approach, tier-2 (15th – 65th percentiles)

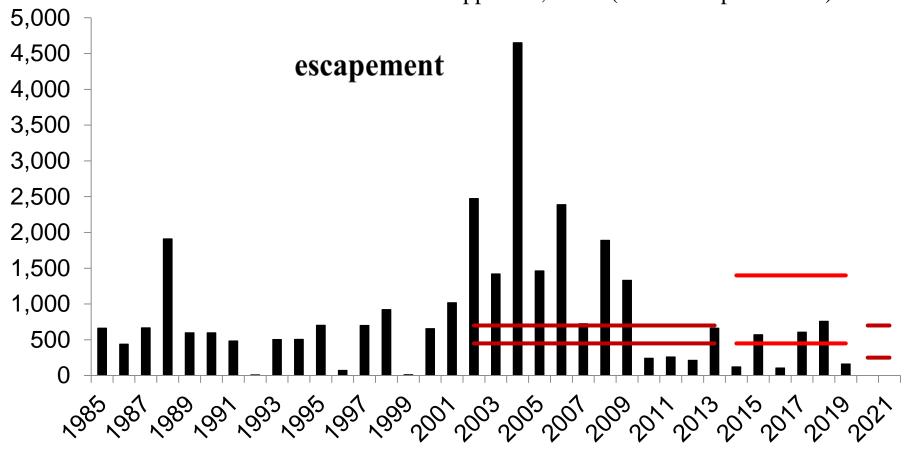


Foot survey SEG for Jim Creek coho salmon

CURRENT: 450 – 1,400

RECOMMENDED: 250 – 700

DATA: 1985–2018 foot survey, harvest rate <.40, contrast 422.9 GOAL METHOD: 3-Tier Approach, tier-1 (20th – 60th percentiles)

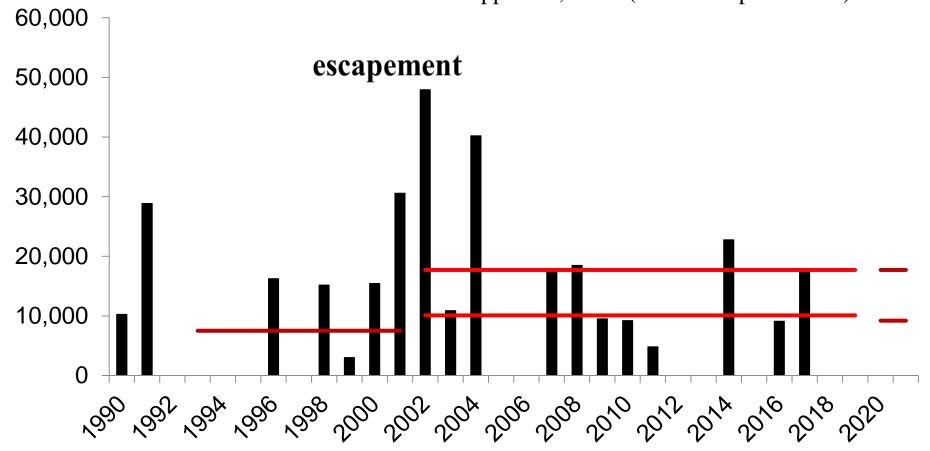


Weir-based SEG for Little Susitna River coho salmon

CURRENT: 10,100 – 17,700

RECOMMENDED: 9,200 – 17,700

DATA: most years between 1990-2017 (weir and SWHS), harvest rate <.40, contrast 15.9 GOAL METHOD: 3-Tier Approach, tier-2 (15th – 65th percentiles)



Review Summary

No changes to 12 Goals

- Clearwater Creek chum
- Deshka River coho
- Chelatna Lake sockeye
- * Fish Creek sockeye
- * Judd Lake sockeye
- Larson Lake sockeye
- * Packers Creek sockeye
- Russian River early-run sockeye
- Little Susitna River (weir) king
- Kenai River Early-run king
- Kenai River Late-run king
- Campbell Creek king

Change range of 13 goals

- * Fish Creek coho
- * Little Susitna River coho
- * Jim Creek coho
- Kasilof River sockeye
- * Kenai River sockeye
- Russian River late-run sockeye
- * Alexander Creek king
- Chuitna River king
- Crooked Creek king
- Deshka River king
- Little Susitna River (aerial) king
- Little Willow Creek king
- Theodore River king

Review Summary

Create 3 new goals

- Eastside Susitna king
- Talkeetna River king
- Yentna River king

Discontinue 11 goals

- Clear Creek king
- Goose Creek king
- Lewis River king
- Lake Creek king
- Little Willow Creek king
- Montana Creek king
- Peters Creek king
- Prairie Creek king
- Sheep Creek king
- Talachulitna River king
- Willow Creek king

Questions?

