# Southeast Alaska King Salmon Stock Status and Management

Alaska Board of Fisheries
October 17, 2018
Anchorage

Jeff Nichols and Bob Chadwick,
Division of Sport Fish



### **Presentation Outline**

- Current escapement goals & stock status
- Harvest rate trends
- Stocks of Concern update & management review



## Southeast Alaska King Salmon Indicator Stocks

#### **Escapement Goals:**

2018 King Salmon Escapement Goals				
	Goal	Lower	Upper	
System	Type	Bound	Bound	
Situk River	BEG	450	1,050	
Alsek River	BEG	3,500	5,300	
Chilkat River	BEG	1,750	3,500	
Taku River	BEG	19,000	36,000	
King Salmon River	BEG	120	240	
Stikine River	BEG	14,000	28,000	
Andrew Creek	BEG	650	1,500	
Unuk River	BEG	1,800	3,800	
Chickamin River	BEG	2,150	4,300	
Blossom River	BEG	500	1,400	
Keta River	BEG	550	1,300	



## Southeast Alaska King Salmon Indicator Stocks

#### **Full Indicator Stocks:**

- •CWT juveniles—
  - Estimates of total smolt production
  - Estimates of marine (smolt-adult) survival
  - Estimates of freshwater (overwinter) survival
- Harvest Sampling—
  - Estimates of harvest by gear, area, time
- Adult Escapement—
  - Estimates of escapement by age, sex, and length



### King Salmon – Stock Status

#### Stock Status

 Continued pattern of low escapements across the region beginning in 2007 and continuing through 2018

Long-term: generally good

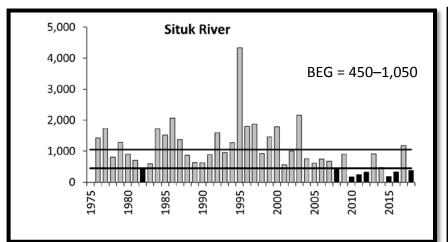
Short-term: very poor

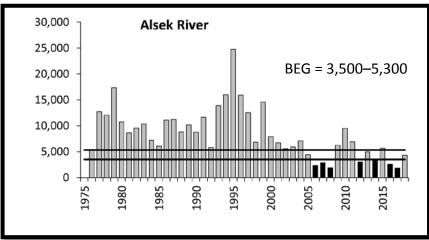
#### Stocks of Concern

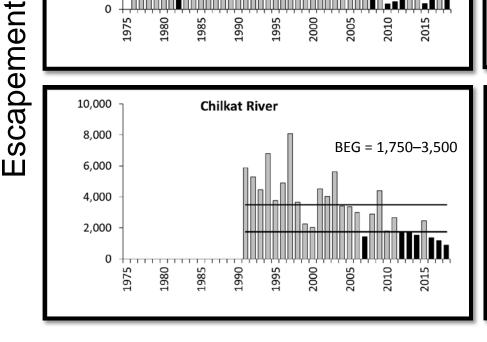
Chilkat River, King Salmon River,
 and Unuk River

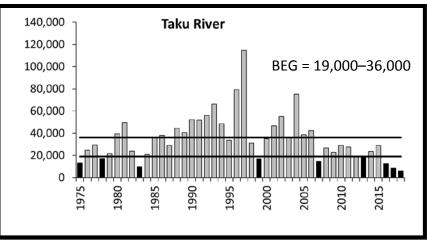
2018 Escapement (preliminary)				
System	Escapement	Lower Bound	Upper Bound	
Situk River	375	450	1,050	
Alsek River	4,300	3,500	5,300	
Chilkat River	900	1,750	3,500	
Taku River	6,000	19,000	36,000	
King Salmon River	30	120	240	
Stikine River	7,000	14,000	28,000	
Andrew Creek	482	650	1,500	
Unuk River	1,942	1,800	3,800	
Chickamin River	2,052	2,150	4,300	
Blossom River	1,087	500	1,400	
Keta River	1,662	550	1,300	

## King Salmon Escapement Trends





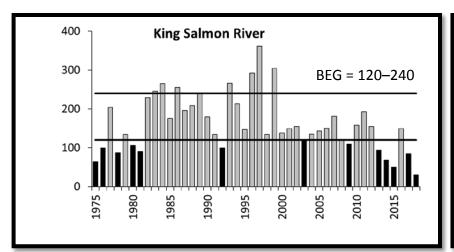


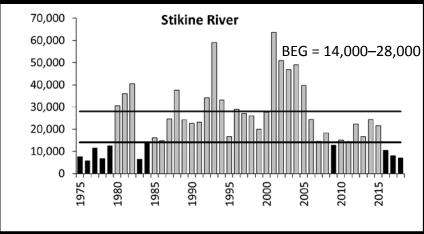


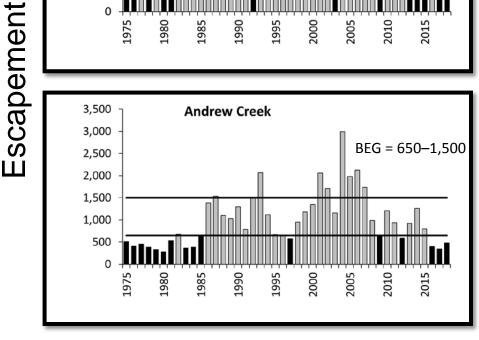
Achieved Goal

Below Goal

# King Salmon Escapement Trends



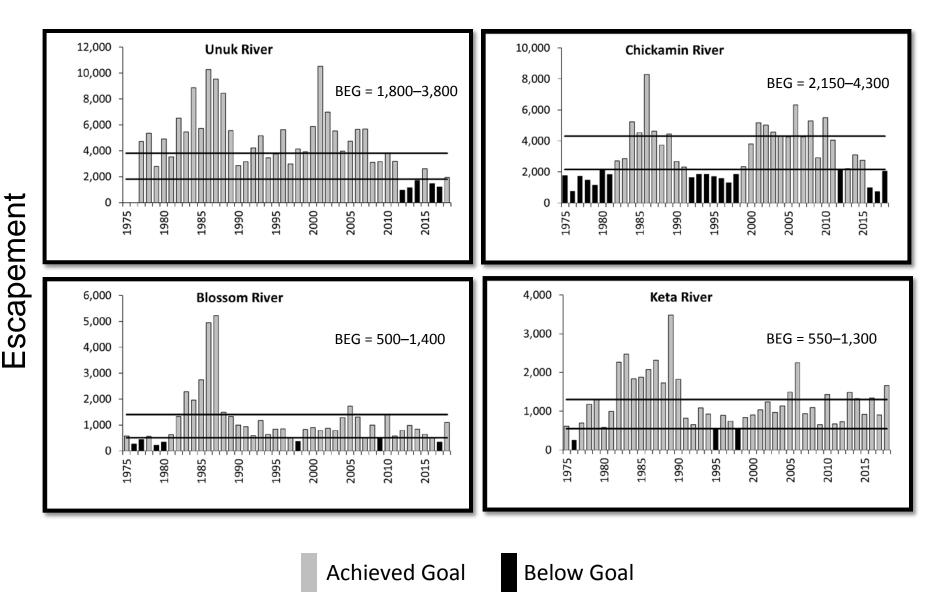




**Achieved Goal** 

Below Goal

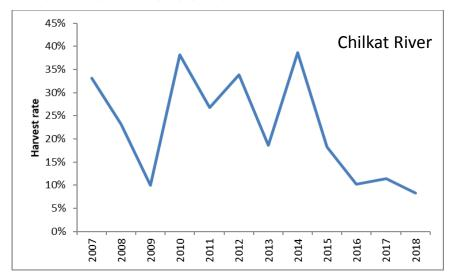
### King Salmon Escapement Trends

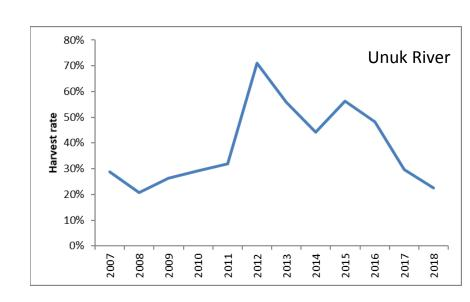


- October 2017 3 stocks identified as Stocks of Management Concern
- January 2018 2 Action Plans adopted
- 2018 fishery restrictions to all fisheries to minimize harvest

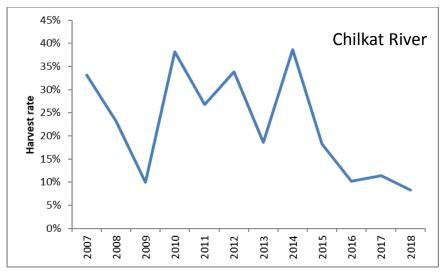


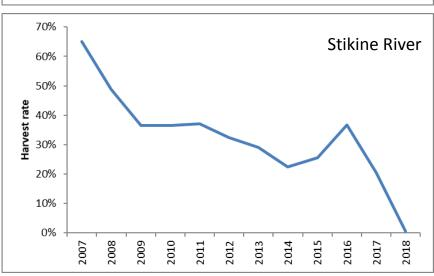
#### **Action Plan Evaluation:**

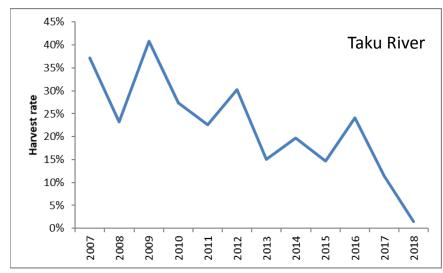


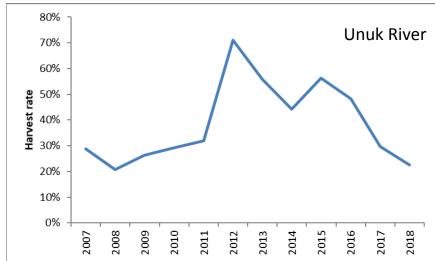


#### **Action Plan Evaluation:**

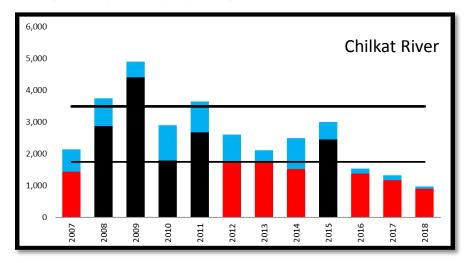


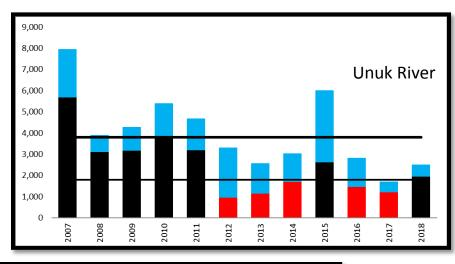






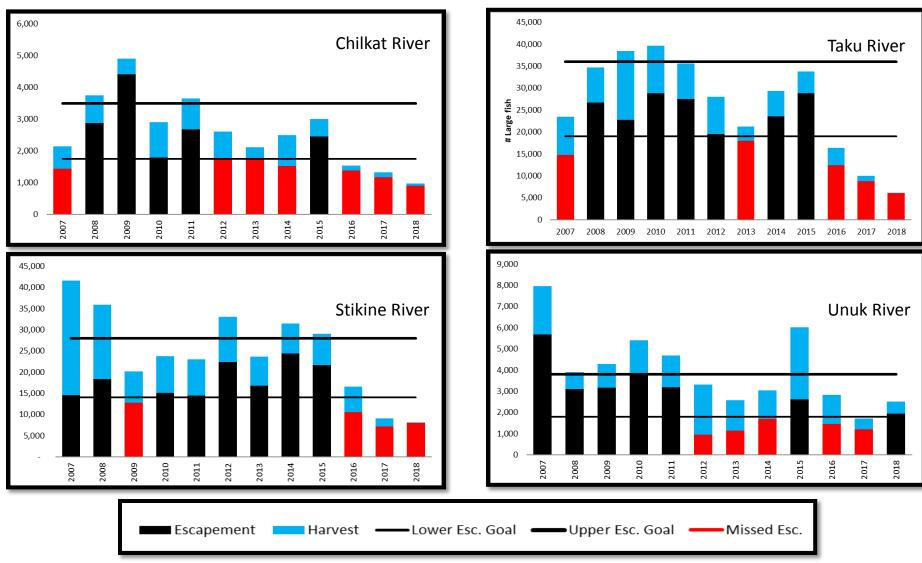
#### **Action Plan Evaluation:**





Escapement — Harvest — Lower Esc. Goal — Upper Esc. Goal — Missed Esc.

#### **Action Plan Evaluation:**



# **Synopsis**

### **Escapements:**

- 2018: 4 of 11 systems exceeded the Lower Bound of the BEGs
- 2017: 2 of 11 systems exceeded the Lower Bound of the BEGs

#### **Harvest:**

Declining rate of harvest in 4 indicator stocks since 2016

#### **SOC:**

 1 (Unuk) of 3 stocks of concern attained the Lower Bound of the BEG

### **Acknowledgements**

Phil Richards
Ed Jones
Bob Chadwick
Judy Lum
Tom Taube
Forrest Bowers



