# Kenai River King Salmon Assessment and Management

## Tim McKinley and Robert Begich

Alaska Department of Fish and Game Division of Sport Fish Soldotna



RC 4, Tab 4

## What are the issues before the BOF regarding Kenai River King salmon?

Issue	Proposal #
<b>Bait/Multiple hooks</b>	232, 238
<b>Closed Times/Areas</b>	224, 225, 226, 227, 228, 229,
	241, 242
<b>Commercial Fishery</b>	116, 146
<b>Drift/Power boats</b>	245, 246, 247, 250
<b>Guides/Guided anglers</b>	207, 208, 209, 210, 211, 212
Management Plan	230, 231
Party Fishing	239
Personal Use	189
Size regulations	233, 234, 235, 236, 237

## There are 2 runs of king salmon into the Kenai River, each with its own management plan

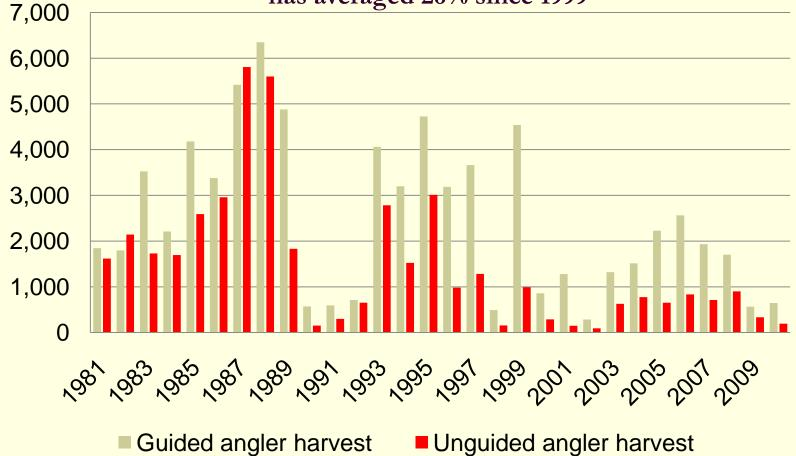
### Early run (late April-June) 5 AAC 57.160

- \* Likely small but unknown harvest in marine sport fishery
- \* No commercial harvest in Upper Cook Inlet
- ✤ Educational harvest <100</p>
- Inriver run (sonar) averages ~16,000 in recent years
- \* Sport fishery recent average ~3,000, almost entirely above sonar
- \* Inseason creel survey & SWHS to estimate sport harvest
- \* Escapement = Sonar *minus* Sport harvest *minus* C&R mortality
- Escapement Goal; OEG, set by the BOF (5,300-9,000)
  SEG set by UCI EG Committee (4,000-9,000)
- \* Spawn primarily in tributaries of the Kenai River

#### Early run harvest by guided and unguided anglers

Relevant issue: Guides/Guided anglers

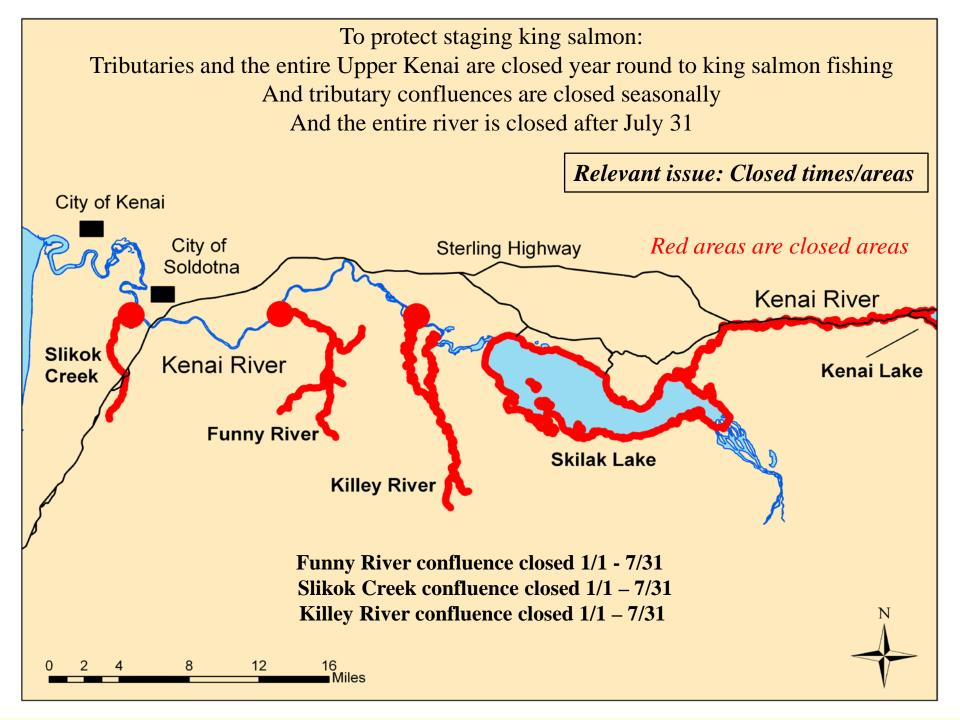
Early run harvest by guided anglers below the Soldotna Bridge has averaged 26% since 1999



## Days and times open to guided anglers for the early run

Relevant issue: Guides/Guided anglers

Years	Season start	Days open	Times open
1973-1974	5/30	All	24 hrs.
1975-1983	1/1	All	24 hrs.
1984-1985	1/1	All	24 hrs-May; 6am-6pm-June
1986-1999	1/1	T,W,R,F,S,SN	24 hrs-May; 6am-6pm-June
2000-2010	1/1	T,W,R,F,S	6am-6am in May-June



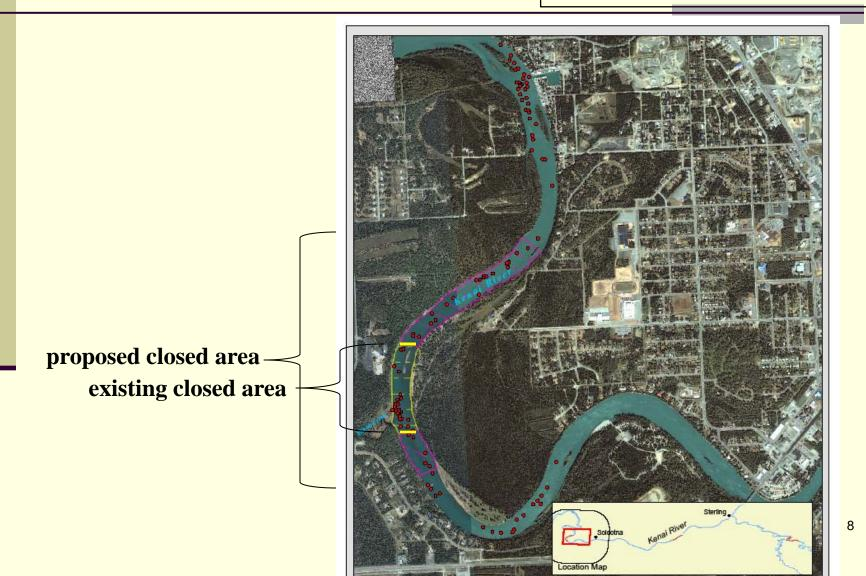
## Spawning destinations of radio-tagged king salmon in the early run for 3 different years

Relevant issue: Closed times/areas

-	1990		1991	l	2010	
Destination	# of Tags	%	# of Tags	%	# of Tags	%
Slikok C.	1	1%	2	3%	0	0%
Funny R.	19	20%	16	21%	10	12%
Killey R.	43	45%	49	63%	50	58%
Russian R.	0	0%	0	0%	. 1	1%
Juneau C.	1	1%	. 1	1%	. 1	1%
Quartz C.	1	1%	. 2	3%	0	0%
Crescent C.	0	0%	0	0%	. 1	1%
Daves C.	0	0%	0	0%	) 1	1%
Grant C.	1	1%	. 0	0%	. 1	1%
Mainstem	28	30%	5 7	9%	21	24%

## Slikok Creek Closed area

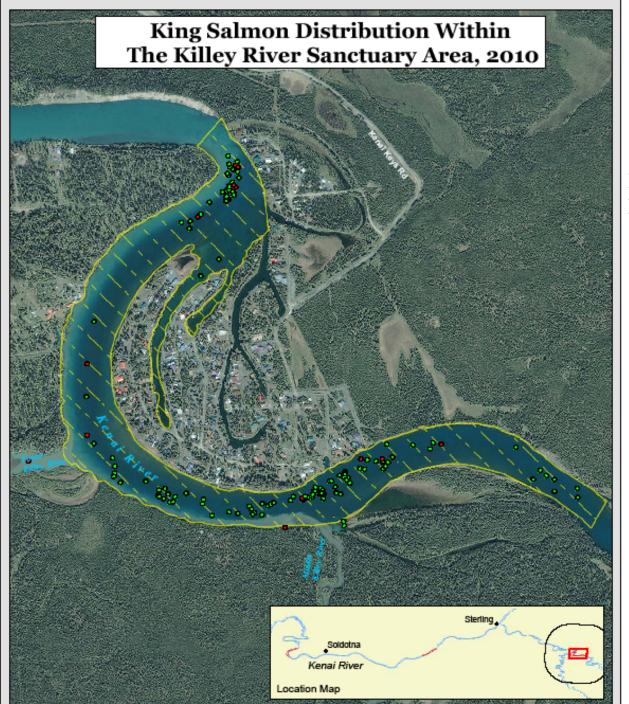
#### Relevant issue: Closed times/areas





Relevant issue: Closed times/areas

Light circles - Funny River fish Dark circles - destined elsewhere

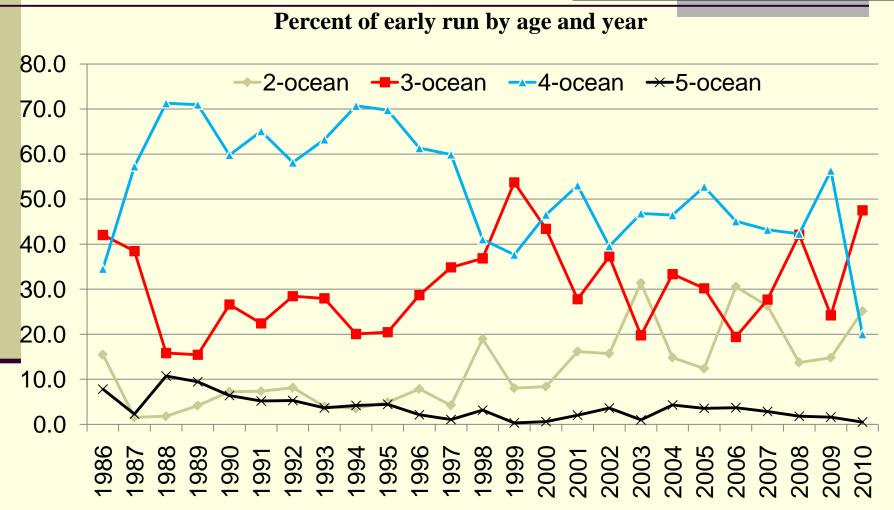


*Relevant issue: Closed times/areas* 

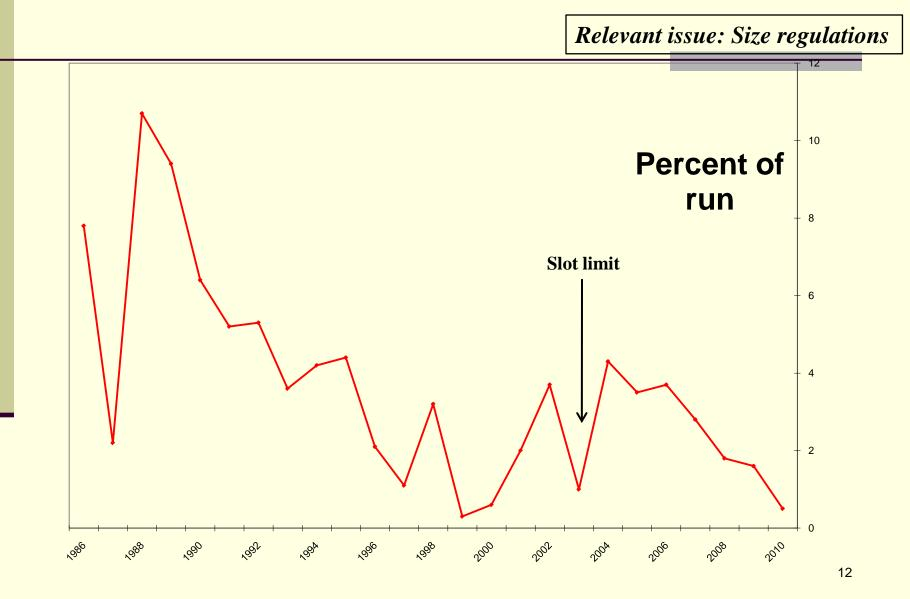
Light circles - Killey River fish Dark circles - destined elsewhere

## There have been declines in older fish and increases in younger fish that began in the late 1990's

Relevant issue: Size regulations



In order to conserve the declining number of 5-ocean fish in the early run, a slot limit has been in regulation since 2003

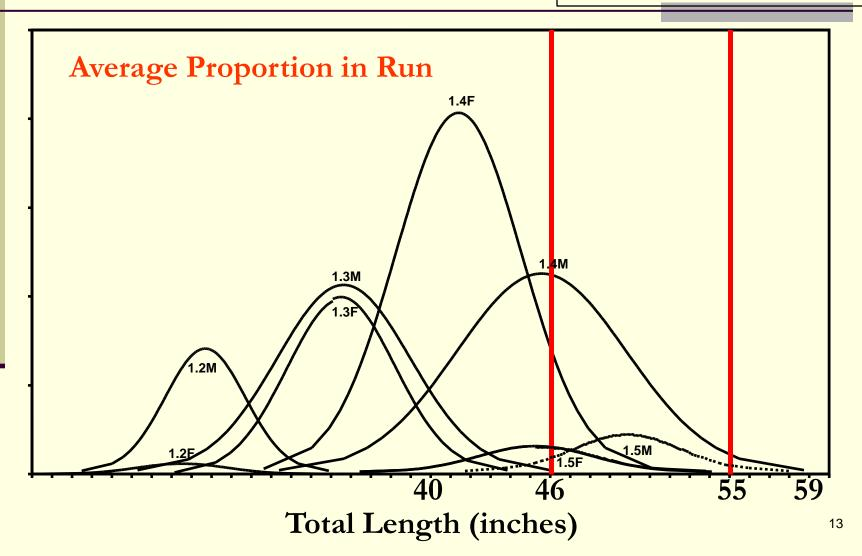


#### The slot limit:

a length range that protects a majority of 5-ocean fish

w/out severely impacting harvest opportunity for other age classes

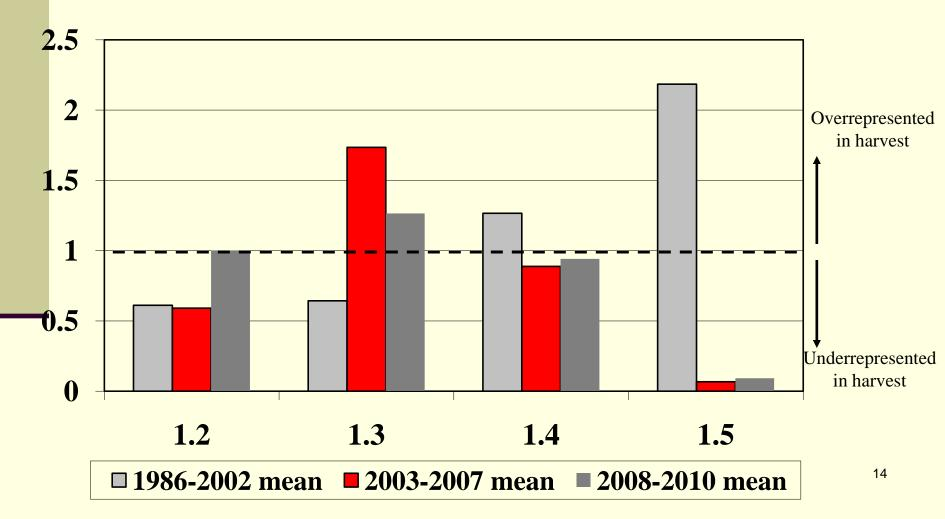
Relevant issue: Size regulations



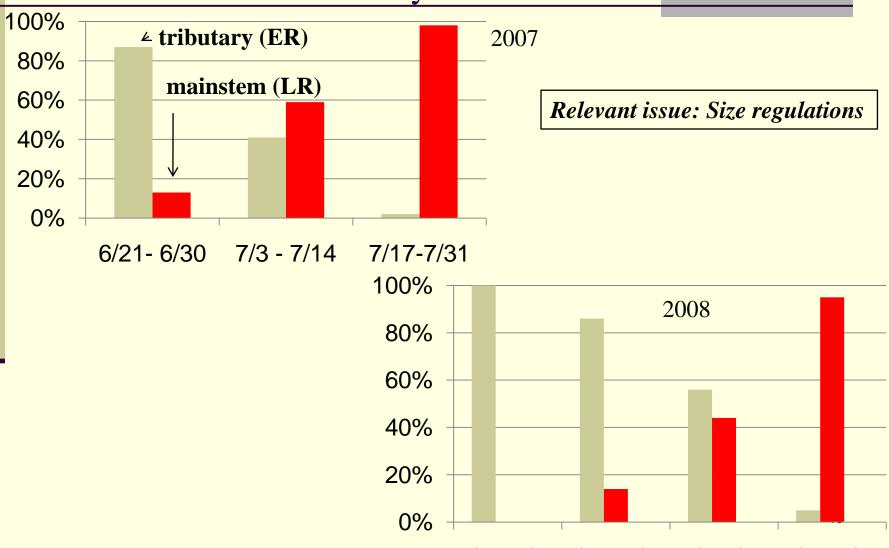
Relative harvest selectivity by age for early run Kenai River king salmon has improved with the slot limit

Relevant issue: Size regulations

Proportion of fish at age in the harvest divided by the proportion of fish at age in the run



## King salmon harvested above the Soldotna Bridge in the last 2 weeks in July are mostly late run fish



<sup>6/12-6/21 6/24- 6/28 7/1-7/12 7/15-7/31</sup> 



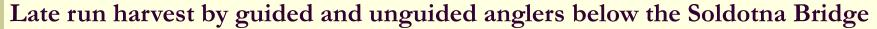
#### Much larger run, the Late run

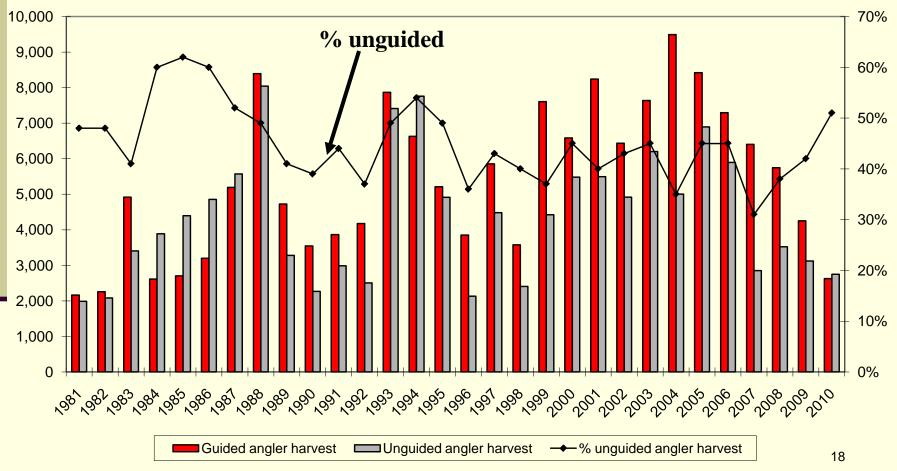
#### Late run (late June-August) 5 AAC 21.359

- \* Harvest in marine sport fishery averages <1,000 in recent years
- Commercial harvest ranges from 6,500–23,000 & averages ~12,000, with most (~92%) in the ESSN fishery
- \* Personal Use dip net harvest ranges from 800-1,500 in recent years
- \* Inriver run (sonar) ranges from 30,000-60,000 & averages ~40,000 in recent years
- \* Inriver sport harvest ranges from 8,000-19,000 & averages ~13,000 in recent years
- \* Inseason creel survey & SWHS used to estimate sport harvest
- \* Escapement = Sonar *minus* Sport harvest above Sonar *minus* C&R mort.
- \* Escapement Goal (SEG) 17,800-35,700
- \* Spawn primarily in the Kenai River mainstem

#### Late run harvest by unguided anglers below the Soldotna Bridge has averaged ~ 41% since 1999

Relevant issue: Guides/Guided anglers



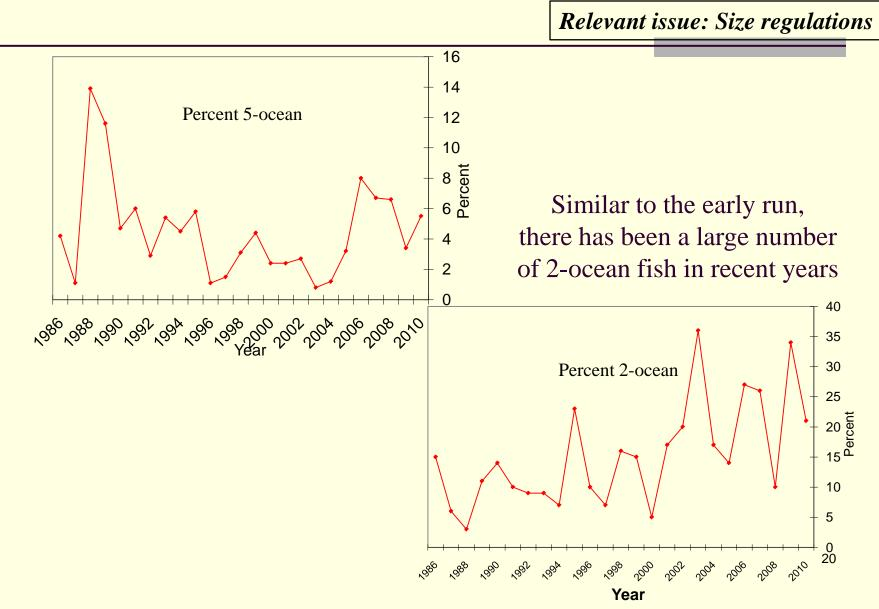


## Days and times open to guided angler fishing for the late run

Relevant issue: Guides/Guided anglers

Years	Season start	Days open	Times open	
1973 - 1974	5/30-7/31	All	24 hrs.	
1975 - 1982	1/1-7/31	All	24 hrs.	
1983	1/1-7/31	T,W,R,F,S	24 hrs.	
1984 - 1985	1/1-7/31	T,W,R,F,S	6am - 6pm	
1986 - 1988	1/1-7/31	T,W,R,F,S	7am - 7pm	
1989 - 2010	1/1-7/31	T,W,R,F,S	6am - 6pm	19

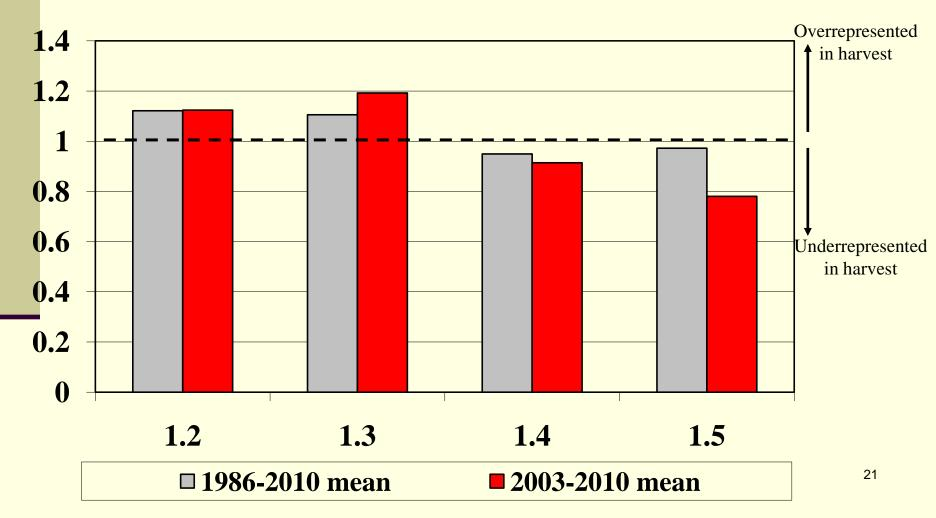
#### Unlike the early run, the number of 5-ocean Chinook salmon in the late run are not a cause for concern



#### Relative harvest selectivity by age for late run Kenai River king salmon is minimal

**Relevant issue:** Size regulations

Proportion of fish at age in the harvest divided by the proportion of fish at age in the run



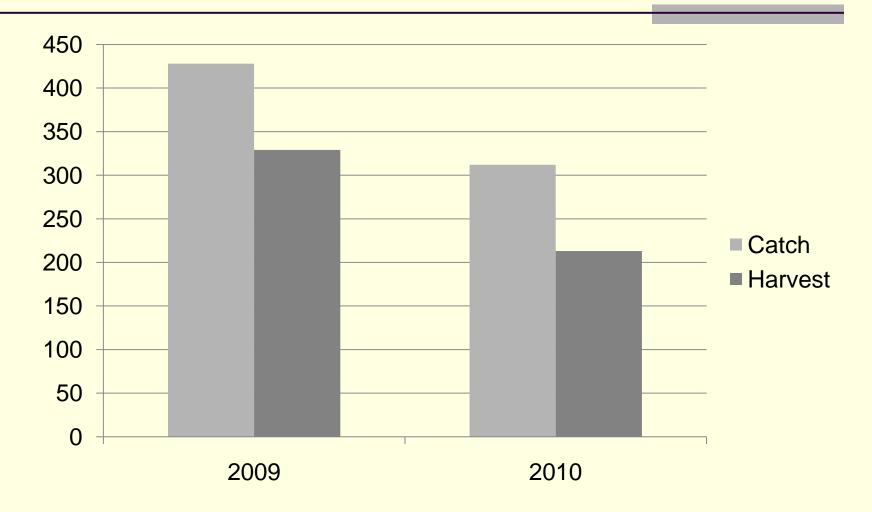
Fishing below Skilak Lake from boats on Mondays is allowed only for unguided anglers in non-motorized boats in May, & June (beginning 2002) and July (beginning 1999)

Relevant issue: Drift/power boats



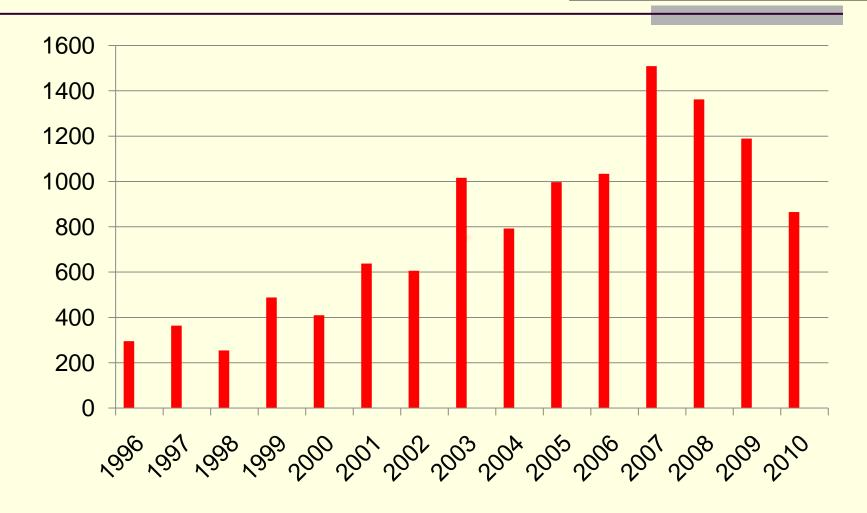
### Catch & harvest on drift boat Mondays in July is only a few hundred fish annually

Relevant issue: Drift/power boats



## PU dipnet harvest of Kenai River king salmon has ~ doubled in the last decade

Relevant issue: Personal use



### Commercial harvest of Kenai River king salmon occurs mostly in the ESSN fishery, and is generally between 5,000 and 20,000 fish

