Proposal 123

Effect of the proposal:

Reauthorize antlerless moose hunts in Units 19D, 20A, 20B, and 20D

Department recommendation:Amend & Adopt



(Do not reauthorize Unit 19D antlerless moose hunts)



Proposa 123-A Unit 19p

Unit 190 (East) réauthorizátion:

Advisory Committee recommendation:

McGrath - Did not comment

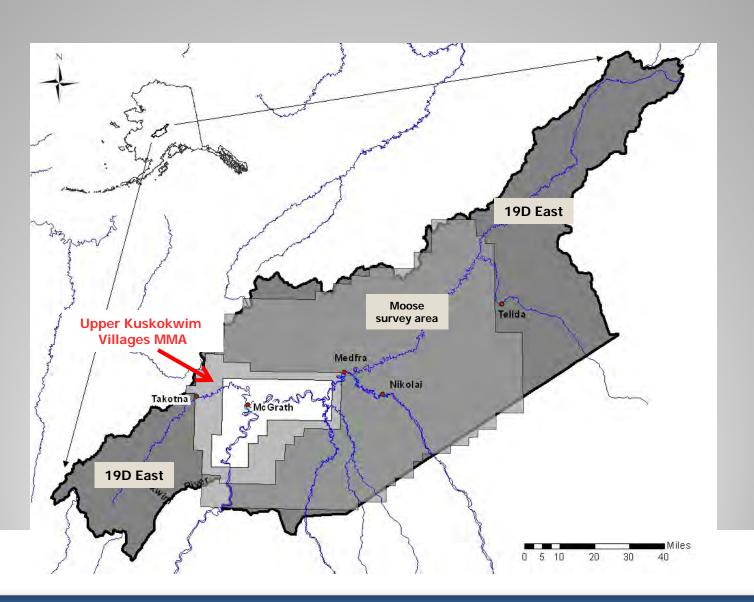
Department recommendation:

Do Not Reauthorize 19D antlerless moose hunts

Current and Proposed Unit 19 moose seasons:

Area	Res or NR	Permit type	Bag limit	Season
Unit 19D w/in Upper Kuskokwim CUA	Res Res NonRes	RM650 RM651	1 antlered bull Any moose	Sept 1 – Sept 25 TBA between Feb 1 – 28 No open season
Unit 19D Cheeneetnuk and Gagaryah Rivers except 2 mi from Swift	Res Res NonRes	RM650 RM651 Harvest Harvest	1 antlered bullAny moose1 antlered bull1 bull SF50-4	Sept 1 – Sept 25 TBA between Feb 1 – 28 Sept 1 – Sept 20 Sept 1 – Sept 20
Unit 19D Remainder	Res Res NonRes	RM650 RM651 Harvest	1 antlered bullAny moose1 antlered bull	Sept 1 – Sept 25 TBA between Feb 1 – 28 Sept 1 – Sept 20 No open season

Unit 19D East



Considerations – Unit 19D East

- n Population & harvest objectives
- **n** Estimates of moose numbers
- n 2-year avg twinning rates
- n Predation

Objectives for Upper Kuskokwim Villages Moose Management Area

- Moose numbers:
 - At least 2,500 (2.2 moose/mi²)

2012 estimate: 1,337 (1.2 moose/mi²)

- Harvest:
 - At least 100

Current: ~95 − 100



Unit 19D Moose Survey Area estimates

Year	UKVMMA (density)	MSA
2001	868 (0.8)	2,564 (0.5)
1 4 1 - 1 A		
2004	1,192 (1.1)	2,744 (0.5)
2006	1,308 (1.2)	
2007	1,720 (1.5)	
2008	1,718 (1.5)	3,889 (0.7)
2009	1,820 (1.6)	
2010	1,796 (1.6)	
2011	1,647 (1.5)	
2012	1,337 (1.2)	

Unit 19D Moose Survey Area estimates

Year	UKVMMA (density)	MSA
2001	868 (0.8)	2,564 (0.5)
2004	1,192 (1.1)	2,744 (0.5)
		为不论的
2006	1,308 (1.2)	
2007	1,720 (1.5)	
2008	1,718 (1.5)	3,889 (0.7)
2009	1,820 (1.6)	
2010	1,796 (1.6)	
2011	1,647 (1.5)	
2012	1,337 (1.2)	

Guidelines for managing growth (2-year avg. twinning rates)

2-year average twinning rates and moose management strategies associated with this measure

2-year ave.	
Twinning rates	Management strategy
> 25%	Promote rapid growth
20 – 25 %	Slow growth
15 – 20%	Stabilize population density
< 15%	Reduce population density

Observed twinning rates

Year	Twins
2002	39%
2003	36%
2004	39%
2005	50%
2006	35%
2007	50%
2008	
2009	26%
2010	29%
2011	37%
2012	34%



2-Year Average twinning rate is 36%

Browse surveys

n 40.5% browse utilization was measured in winter 2008-09



Predators

n Wolves

- n In wolf control focus area (4,484 mi²)
- n As low as possible
- n Surrounding the MMA (1,718 mi²)

Predators

n Black Bears -

- n 2002 (pre-control) = 83-109 black bears
- n 2003 = 21-39 black bears
- n 2006 = 56-84 black bears
- n 2009 = 96-162 black bears
- n 528 mi² bear control area inside the MMA

Considerations – Unit 19D

n Objective: 2,500 moose in the MMA

n Estimate: 1,337

n 2-year avg twinning rates

n 36% (promote growth)

n Predator populations

n Black bear recovered



Proposal 123 - Unit 20A

- Unit 20A antlerless reauthorization:
- **Combination of Drawing & Registration**
- Spread hunters spatially & temporally
 - August February

Advisory Committee recommendation:

Adopt: Fairbanks, Minto-Nenana, Middle Nenana River, Delta

Department recommendation:

Reauthorize Unit 20A antlerless hunts

Proposal 123 — Unit 20Am

Zone 2

Zone 3

Zone 4

Zone 5

Zone 6

Zone 7

Delta

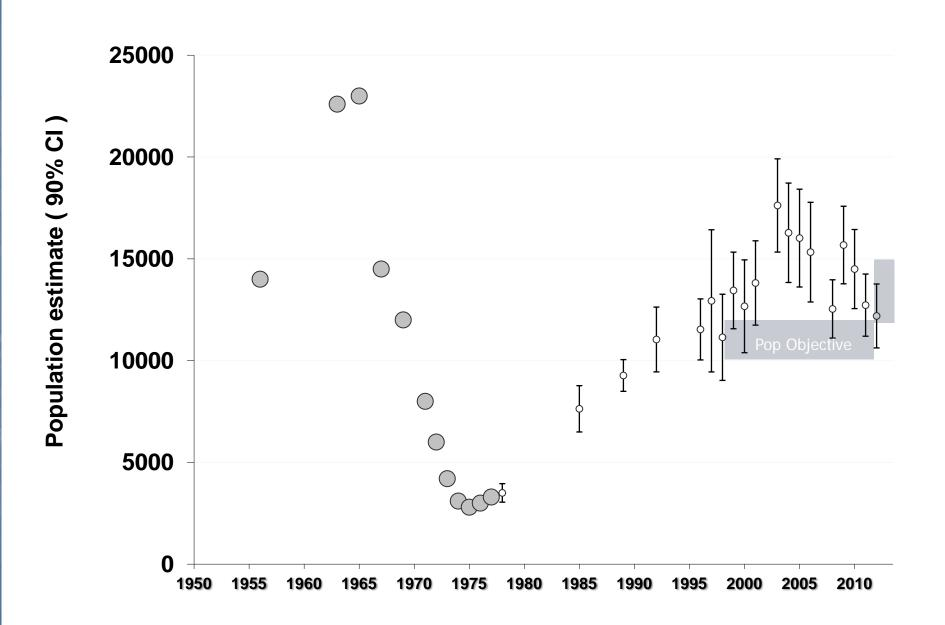
- Purpose of Antlerless Hunts:
- Regulate population growth
 - Meet IM harvest objective
 - Provide hunting opportunity, including subsistence

Healy

Unit 20A Recommendations

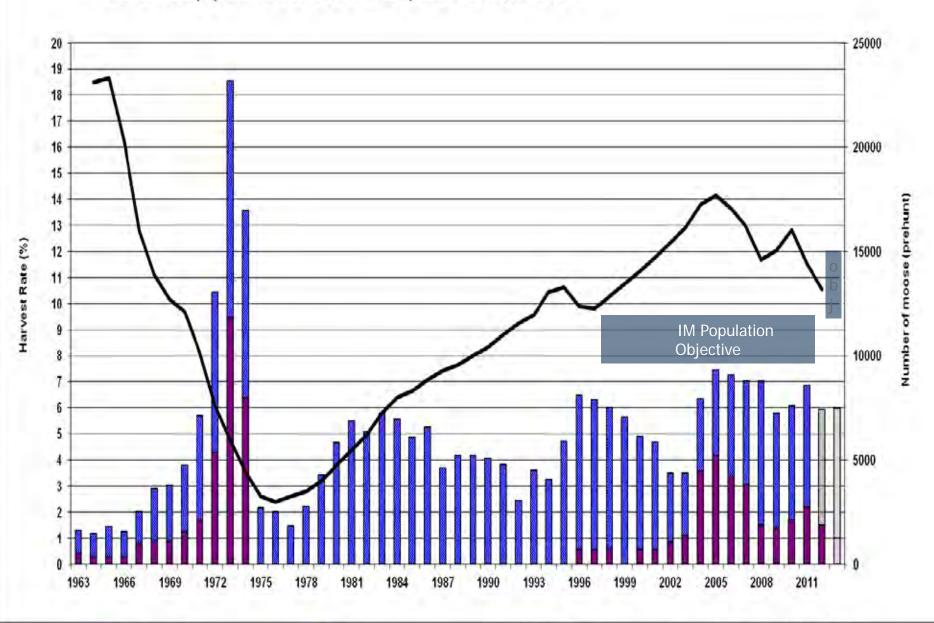
- ■Reduce antierless harvest to ≤ 120 (1% of 12, 000)
- ■Obtain as much harvest as possible during drawing permit hunts (15 Aug-15 Nov)
- ■Distribute harvest across unit to lessen impact in any area (emphasis on hunting opportunity)
- ■Conduct RM764 only in Zone 5, if needed, to meet harvest goal in that zone
- ■Keep subsistence hunt RM768 (western Tanana Flats, Aug 25-Jan 28). Reduce permits from 50 to 25

GMU 20A moose population trend, 1956-2012



Male Harvest Rate

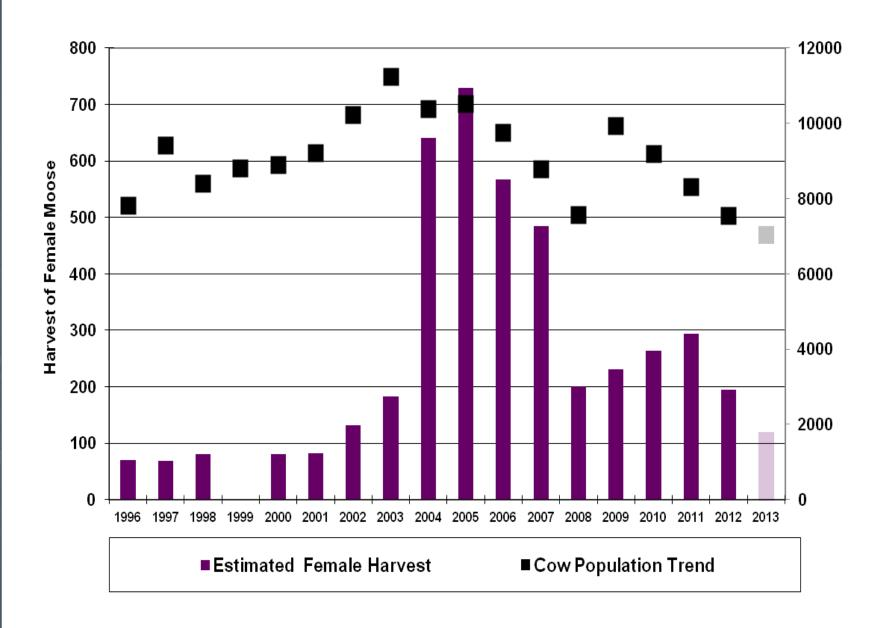
Female Harvest Rate

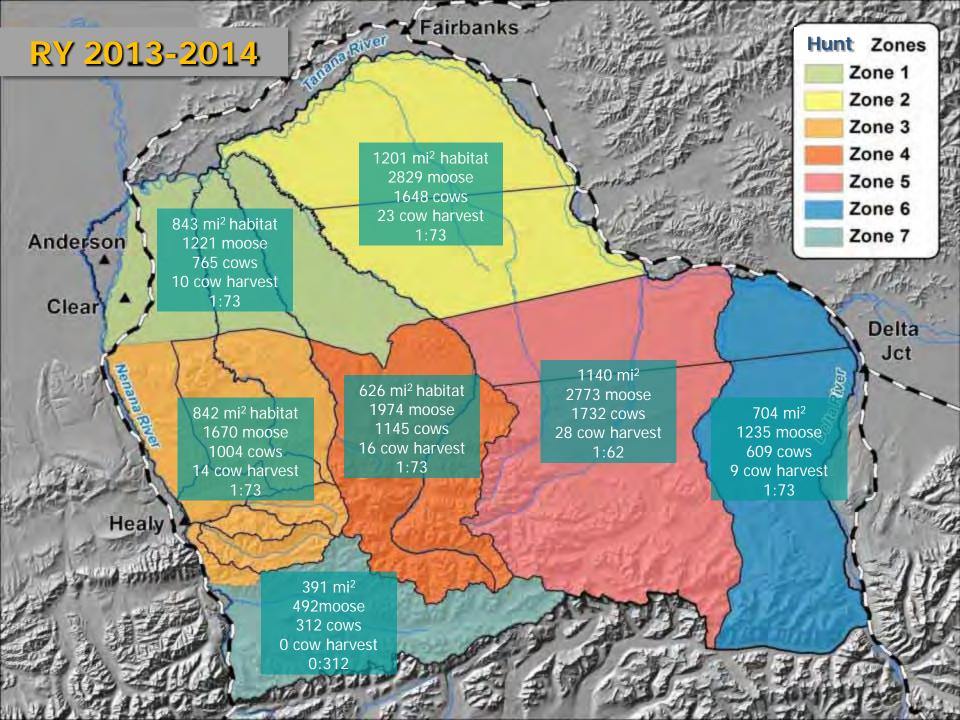


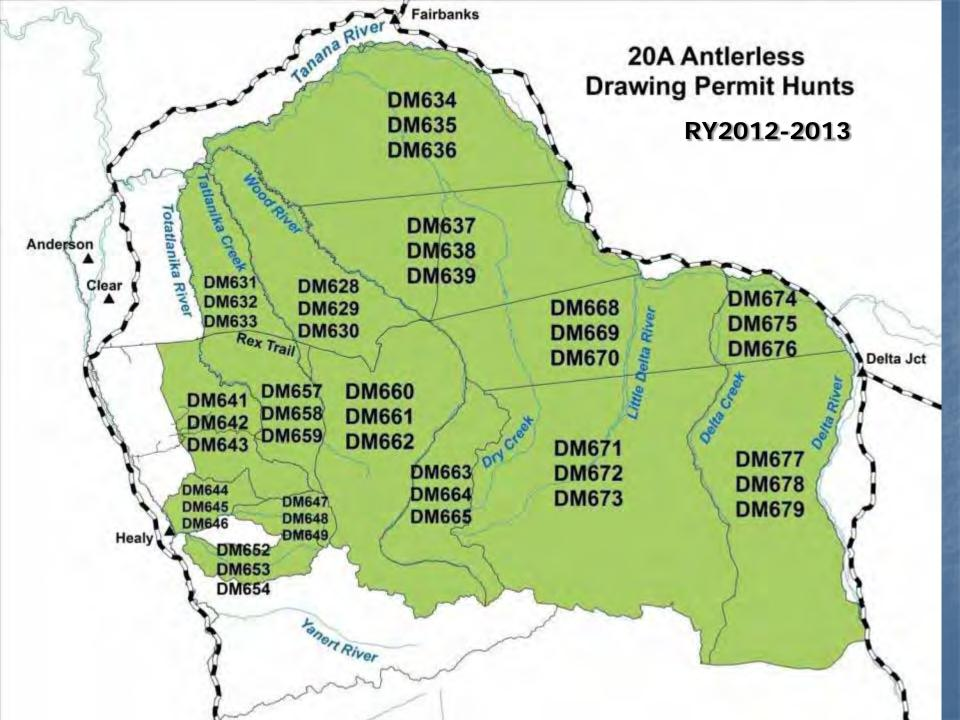
Population Trend

2 per. Mov. Avg. (Population Trend)

Prehunt numbers and harvest of cow moose in GMU 20A, 1996-2013











<u>Unit 20B antlerless moose:</u>

- Combination of drawing & registration hunts
- Seasons spread hunters in time and place
- •Aug. 15 Nov. 15

Advisory Committee recommen Fairbanks AC — Adopt

Minto-Nenana AC --- Adopt

Department recommendation:

Reauthorize Unit 20B antlerless hunts

DM744

Management Area



Unit 20B Antlerless Moose Harvest Goals

• FMA: harvest opportunity, reduce road kill and nuisance moose

 MFMA: Help meet subsistence needs, curb population growth

Central and Western 20B: Curb population growth

Unit 20B Antlerless Moose Harvest Goals

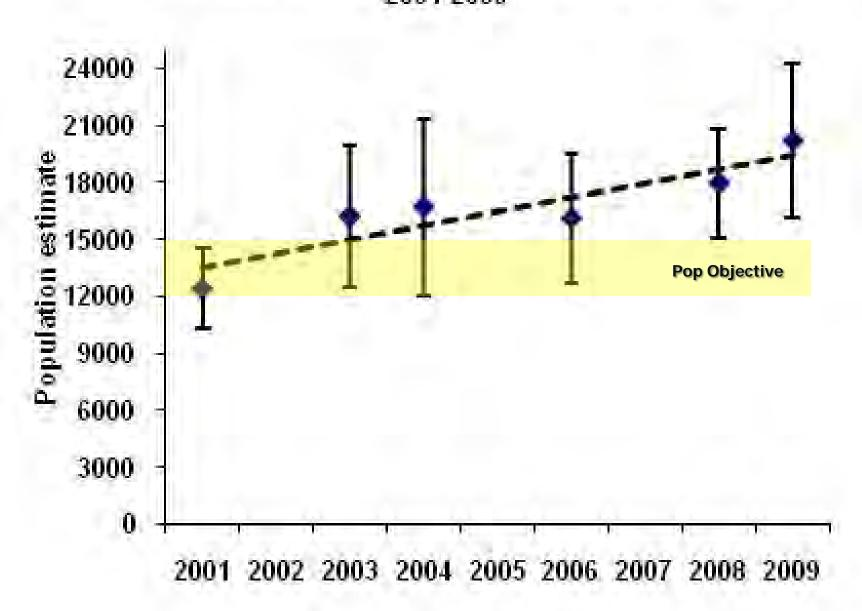
• Eastern 20B "any moose" hunt:

 <u>DM783</u>: Reduce road kill along the Richardson highway (archery and muzzleloader)

Unit 20B Management Concerns addressed by antlerless hunts

- High population well above population objectives
- n Low twinning rates
- n Low calf weights
- n Moderate to high browse removal

GMU 20B moose population estimates and trend 2001-2009



Unit 20B Intensive Management Objectives

- n Population Objective 12,000–15,000
- n Current population: ~20,000

- n Harvest objective 600-1,500
- n Current harvest: ~400 cows

500-600 bulls

900 - 1,000 total

Unit 20B Management Concerns addressed by antlerless hunts

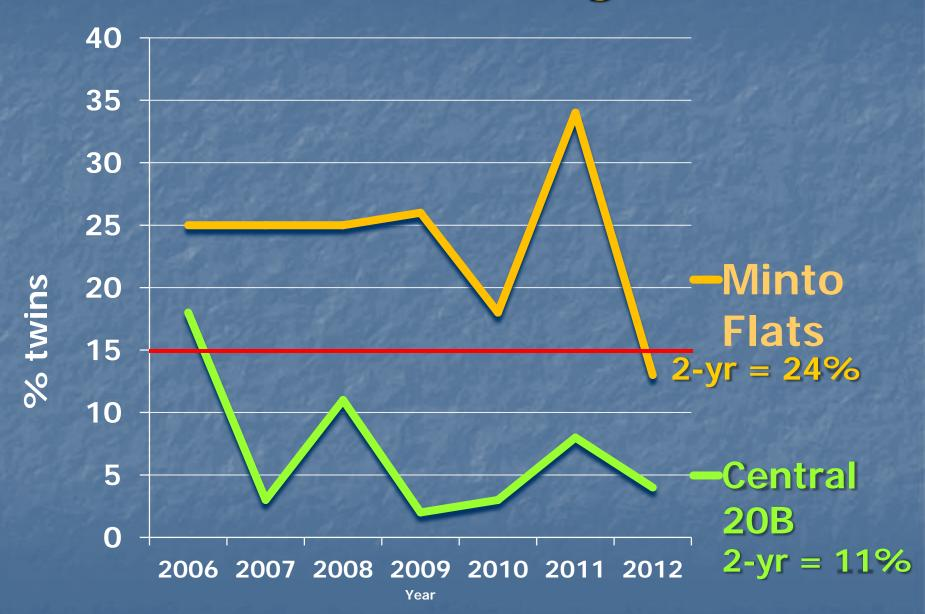
- High population well above population objectives
- n Low twinning rates
- n Low calf weights
- n Moderate to high browse removal

Guidelines for managing growth (2-year avg twinning rates)

2-year average twinning rates and moose management strategies associated with this measure

	· ·
2-year ave.	
Twinning rates	Management strategy
> 25%	Promote rapid growth
20 – 25 %	Slow growth
15 - 20%	Stabilize population density
< 15%	Reduce population density

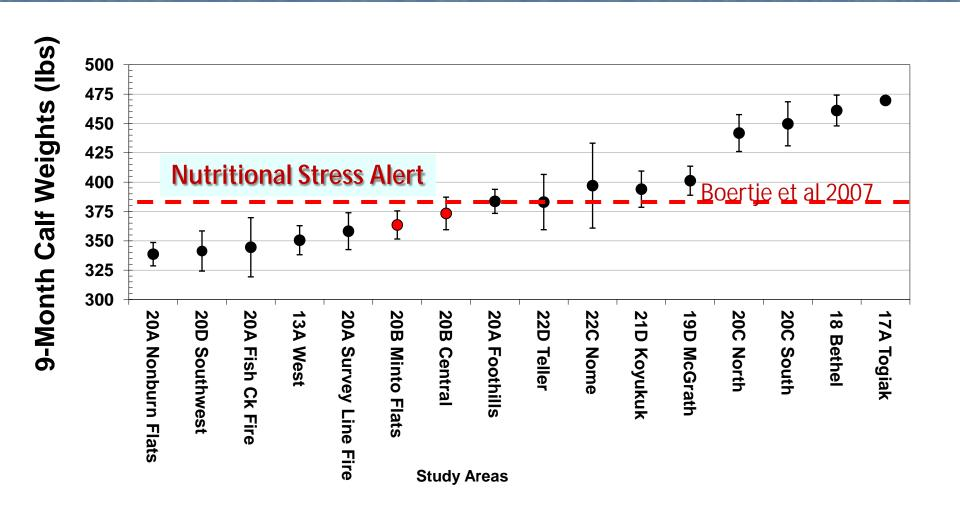
Unit 20B Twinning Rates




Unit 20B Management Concerns addressed by antlerless hunts

- High population well above population objectives
- n Low twinning rates
- n Low calf weights
- n Moderate to high browse removal

Calf Weights Across Alaska



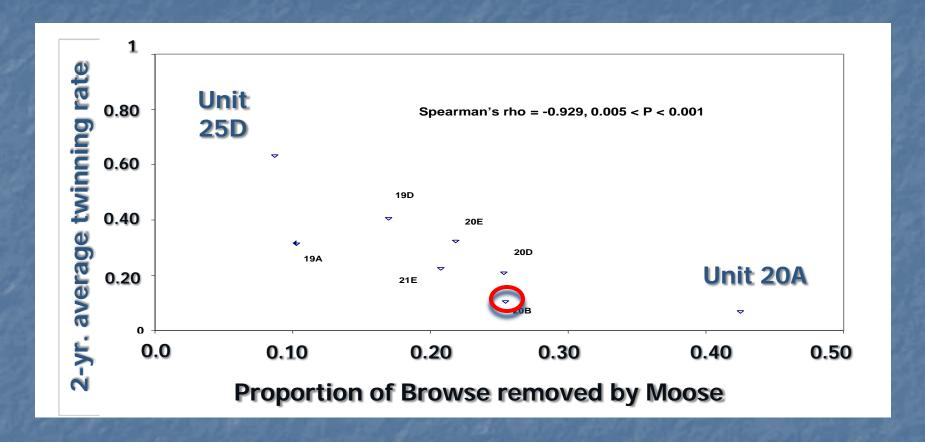
Calf Weights Across Alaska



Unit 20B Management Concerns addressed by antlerless hunts

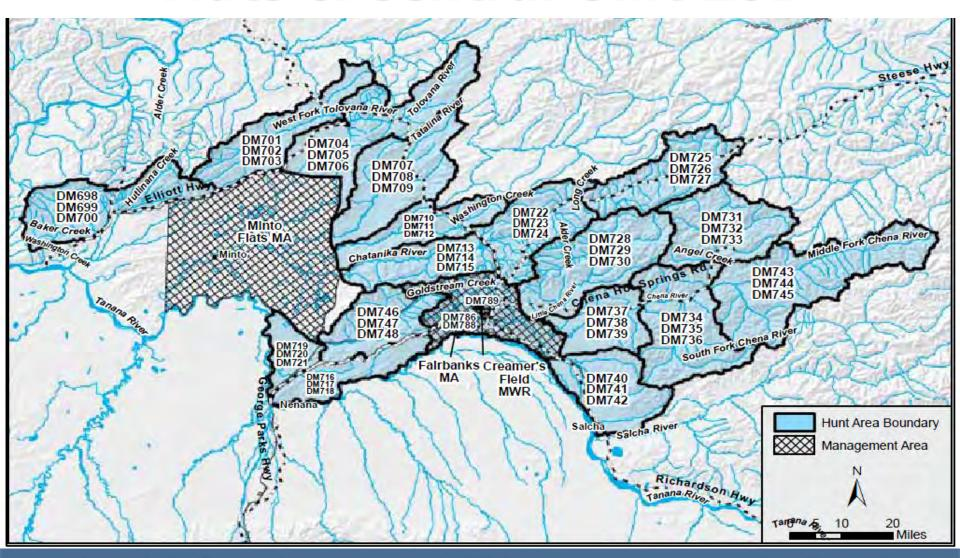
- High population well above population objectives
- n Low twinning rates
- n Low calf weights
- n Moderate to high browse removal

Browse removal vs. Twinning rate



C. T. Seaton, T. F. Paragi, R. D. Boertje, K. Kielland, S. DuBois, and C. L. Fleener. 2011. Browse biomass removal and nutritional condition of moose *Alces alces. Wildlife Biology* 17(1):55-66.

Antlerless Moose Hunts in Minto Flats & Central Unit 20B



20B Antlerless moose harvest by drawing permit holders

n 2011 1,250 permits / 954 hunted (76%) 309 antierless moose harvested (32% success)

n 2012 1,250 permits / 830 hunted (66%) 273 antierless moose harvested (32% success)

n Average = 290 antlerless moose/year

Minto Flats Cow Harvest 2011 Limited registration permit ø 150 permits issued

- ø 78 antlerless moose harvested
- 2012 Unlimited registration permit ø 826 permits issued
- ø 120 antlerless moose harvested

Unit 20B Antlerless Moose Harvest Plans for 2013

- Continue current harvest levels: Approximately 400 moose total
 - 250–300 through drawing permits.
 - 100–120 through registration permits in Minto Flats MA.
 - Maintain population until another survey is completed (2013).



Southwest Unit 20D antlerless moose:

- Combination of drawing & registration hunts
- high density population ~ 3.1 moose/mi² 20E

Advisory Committee recommendations:

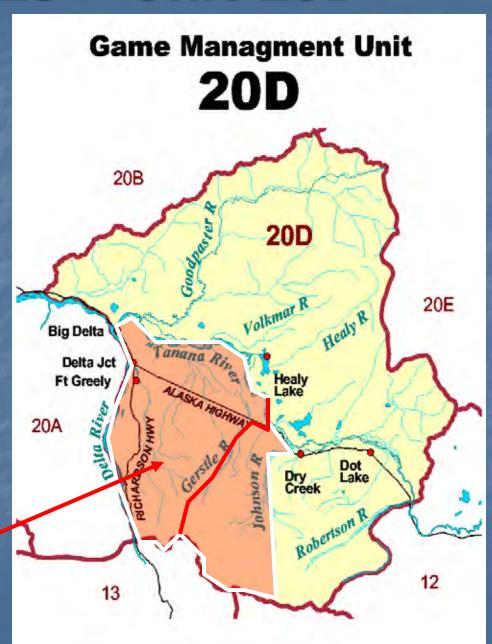
Delta AC - Adopt

Big Delta

Department recommendation:

Reauthorize Unit 20D antlerless hunts

- Proposal is to reauthorize antlerless hunts in southwest Unit 20D
 - n for a cow without calf,
 - n Oct 10 Nov 25
- Southwest Unit20D hunt area:
 - South of Tanana Rv
 - West of Gerstle Ry

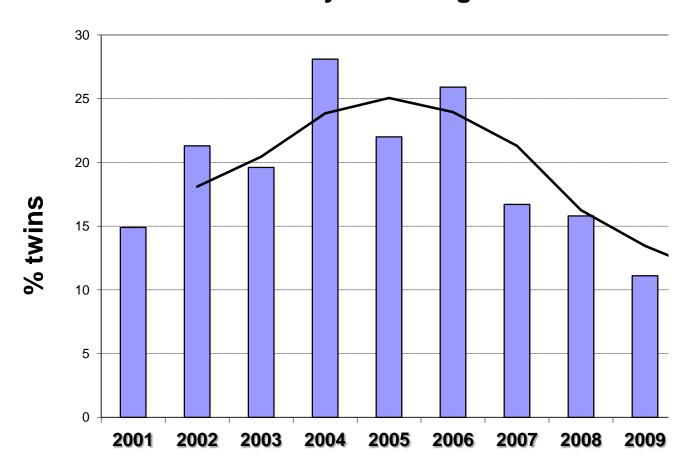


Background:

- 2006, population in SW Unit 20D increased to 5.6 moose/mi²
 - Moderately low twinning rate
 - Moderately high overwinter browse

Decreasing trend in 20D twinning rates 2005 – 2009

% Cow Moose With Twin Calves in SW Unit 20D, with 2-year average trend line



unit 20D antlerless moose harvest (cow without calf)

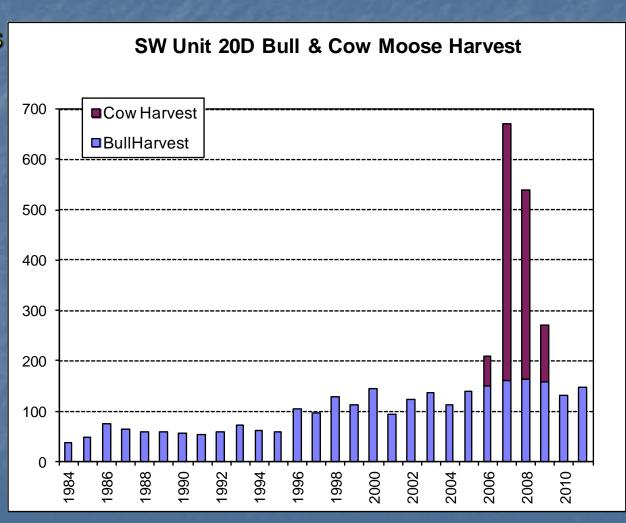
2006 = 52 cows

2007 = 507 cows

2008 = 382 cows

2009 = 113 cows

Total = 1,054



Proposal 123

SW Unit 20D cow hunt has reduced moose population density:

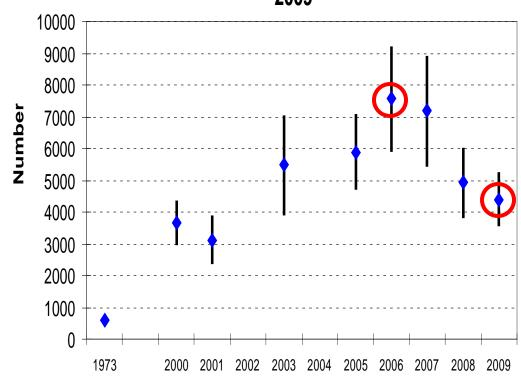
2006

- n 7,559 moose
 - 5.6 moose/mi²

2009

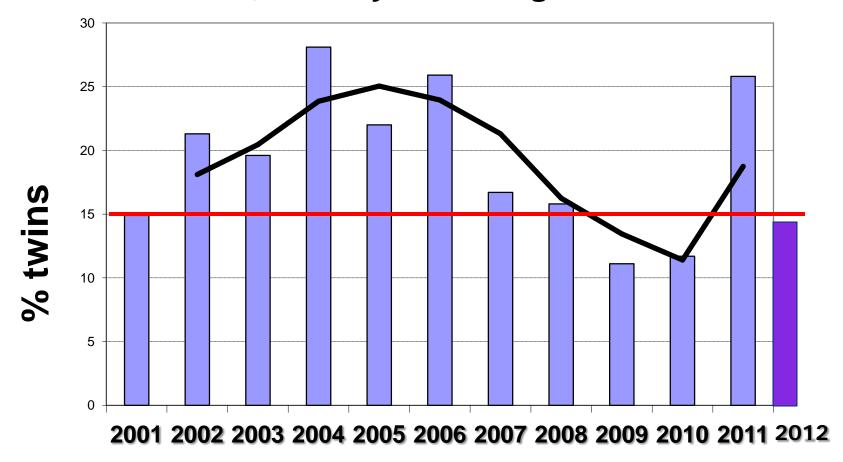
- n 4,401 moose
 - n 3.1 moose/mi²





2011 - SW Unit 20D twinning rates increased to 25.8%

% Cow Moose With Twin Calves in SW Unit 20D, with 2-year average trend line



- No plans to issue antlerless permits in RY13
- Reauthorization is requested in case new data indicates a hunt is needed.
- Fall 2012 population estimate is being calculated.
- Twinning rates may be declining

Southwest Unit 20D antlerless moose:

- Combination of drawing & registration hunts
- high density population ~ 3.1 moose/mi² 20E

Advisory Committee recommendations:

Delta AC - Adopt

Big Delta

Department recommendation:

Reauthorize Unit 20D antlerless hunts

- in case they need to be resumed quickly
- Low 2012 twinning rates
- Calculating 2012 population estimate

Proposal 123 – Summary

Effect of the proposal:

Reauthorize antlerless moose hunts in Units 19D, 20A, 20B, and 20D



Department recommendation:

Amend & Adopt

§Do not reauthorize Unit 19D antlerless hunts

SReauthorize hunts in

- § Unit 20A
- **§ Unit 20B**
- **§ Unit 20D**

